

# **CRM Design Note: Availability Obligation**

April 2024



# **Table of contents**

1 Introduction	4
1.1 Context and goal of this design note	4
1.2 Scope and structure of the present design note	4
1.2.1 Legal framework	4
1.2.2 Availability Obligation in the broader framework of the CRM	5
1.2.3 Design of the Availability Obligation	6
2 Definition of the capacity product	7
3 Unavailable Capacity & Scheduled Maintenance	9
3.1 Unavailable Capacity	9
3.1.1 Unavailable Capacity for Daily Schedule CMUs	10
3.1.2 Unavailable Capacity for Non-daily Schedule CMUs	11
3.2 Scheduled Maintenance	11
3.2.1 Scheduled Maintenance for Daily Schedule CMUs	12
3.2.2 Scheduled Maintenance for Non-daily Schedule CMUs	12
4 Availability Monitoring	13
4.1 AMT MTUs and AMT Moments	13
4.1.1 AMT based on Day-Ahead price	13
4.1.2 AMT Price and AMT Price calibration	14
4.1.2.1 Design of the AMT Price	15
4.1.2.2 Calibration of the AMT Price	16
4.1.3 Enforcement of the Availability Monitoring	16
4.2 Obligated Capacity	17
4.2.1 Ensuring adequacy during each MTU	17
4.2.2 Obligated Capacity for non-energy constrained CMUs	19
4.2.3 Obligated Capacity for energy constrained CMU's	19
4.2.3.1 Determination of SLA MTUs	22
4.2.3.1.1 Determination of SLA MTUs for Daily Schedule CMUs	24
4.2.3.1.2 Determination of SLA MTUs for Non-daily Schedule CM	Us25
4.3 Available Capacity	25
4.3.1 Available Capacity for Daily Schedule CMUs	26
4.3.2 Available Capacity for Non-daily Schedule CMUs	28
4.3.2.1 Declared Prices	28



4.3.2.1.1	"main" Declared Price	29		
4.3.2.1.2	Declared Prices for separate price references	29		
4.3.2.1.3	Partial Declared Prices	30		
4.3.2.1.4	Declared Prices throughout the day	30		
4.3.2.2 Declared Market Price				
4.3.2.3 Active and Passive Volume				
4.3.2.4 Three	methods for the determination of the Available Capacity	34		
4.3.2.4.1	Method one: Required Volume is zero	35		
4.3.2.4.2	Method two: Required Volume is the NRP	35		
4.3.2.4.3	Method three: Required Volume is between zero and the			
NRP	35			
5 Availability Tests		37		
5.1 Modalities of Availability Tests				
5.2 Obligated Capacity				
5.3 Available Capacity				
	6 Unavailability Penalties			
6 Unavailability Pena	lties	40		
6 Unavailability Pena 6.1 Missing Capaci		<b>40</b> 40		
-	ty	-		
6.1 Missing Capaci	ty lity Penalty	40		
6.1 Missing Capaci 6.2 The Unavailabi	ty lity Penalty p	40 42		
6.1 Missing Capaci 6.2 The Unavailabi 6.2.1 Penalty ca	ty lity Penalty p I escalation	40 42 43		
<ul> <li>6.1 Missing Capaci</li> <li>6.2 The Unavailabi</li> <li>6.2.1 Penalty ca</li> <li>6.3 Notification and</li> <li>6.3.1 Monthly re</li> </ul>	ty lity Penalty p I escalation	40 42 43 43		
<ul> <li>6.1 Missing Capaci</li> <li>6.2 The Unavailabi</li> <li>6.2.1 Penalty ca</li> <li>6.3 Notification and</li> <li>6.3.1 Monthly re</li> </ul>	ty lity Penalty p I escalation porting	40 42 43 43 43		
6.1 Missing Capaci 6.2 The Unavailabi 6.2.1 Penalty ca 6.3 Notification and 6.3.1 Monthly re 6.3.2 Downward <b>7 Annexes</b>	ty lity Penalty p I escalation porting	40 42 43 43 43 43		
<ul> <li>6.1 Missing Capaci</li> <li>6.2 The Unavailabi</li> <li>6.2.1 Penalty ca</li> <li>6.3 Notification and</li> <li>6.3.1 Monthly re</li> <li>6.3.2 Downward</li> </ul> 7 Annexes 7.1 Corrections for	ty lity Penalty p I escalation porting Is revision of remuneration	40 42 43 43 43 43 44 <b>46</b>		
<ul> <li>6.1 Missing Capaci</li> <li>6.2 The Unavailabi</li> <li>6.2.1 Penalty ca</li> <li>6.3 Notification and</li> <li>6.3.1 Monthly re</li> <li>6.3.2 Downward</li> </ul> 7 Annexes 7.1 Corrections for	ty lity Penalty p I escalation porting Is revision of remuneration Ancillary Services and Redispatching Services s for Proven Availability, initial Active Volume and initial	40 42 43 43 43 43 44 <b>46</b>		
<ul> <li>6.1 Missing Capaci</li> <li>6.2 The Unavailabi</li> <li>6.2.1 Penalty ca</li> <li>6.3 Notification and</li> <li>6.3.1 Monthly re</li> <li>6.3.2 Downward</li> </ul> 7 Annexes 7.1 Corrections for <ul> <li>7.1.1 Correction</li> <li>Available Capaci</li> </ul>	ty lity Penalty p I escalation porting Is revision of remuneration Ancillary Services and Redispatching Services s for Proven Availability, initial Active Volume and initial	40 42 43 43 43 43 44 <b>46</b>		
<ul> <li>6.1 Missing Capaci</li> <li>6.2 The Unavailabi</li> <li>6.2.1 Penalty ca</li> <li>6.3 Notification and</li> <li>6.3.1 Monthly re</li> <li>6.3.2 Downward</li> </ul> 7 Annexes 7.1 Corrections for <ul> <li>7.1.1 Correction</li> <li>Available Capaci</li> </ul>	ty lity Penalty p I escalation porting Is revision of remuneration Ancillary Services and Redispatching Services s for Proven Availability, initial Active Volume and initial ity s for initial Passive Volume	40 42 43 43 43 43 44 <b>46</b> 46 47		
<ul> <li>6.1 Missing Capaci</li> <li>6.2 The Unavailabi</li> <li>6.2.1 Penalty ca</li> <li>6.3 Notification and</li> <li>6.3.1 Monthly re</li> <li>6.3.2 Downward</li> </ul> 7 Annexes 7.1 Corrections for <ul> <li>7.1.1 Correction</li> <li>Available Capaci</li> <li>7.1.2 Correction</li> <li>7.2 Baselining Meth</li> </ul>	ty lity Penalty p I escalation porting Is revision of remuneration Ancillary Services and Redispatching Services s for Proven Availability, initial Active Volume and initial ity s for initial Passive Volume	40 42 43 43 43 43 44 <b>46</b> 46 47 48		

. .



# **1** Introduction

# 1.1 Context and goal of this design note

This Design Note is provided for explanatory purposes only and does not confer any rights or permissions to the reader. The implementation and detailed design of the design concepts outlined in this document may vary based on specific constraints, or evolving design considerations. This document does not serve as a strict instruction manual.

This document does not constitute a legal or binding commitment by Elia Transmission Belgium to undertake any specific design or development activities. For the most accurate and up-todate information, it is recommended that the reader always relies on the latest available information, such as the CRM Functioning Rules.

By reading and using this Design Note, you acknowledge and accept the terms of this disclaimer. This design note was last updated in April 2024 following Elia's submission of the Functioning Rules to the CREG on February 1<sup>st</sup> 2024.

The goal of this present note is to further clarify the current design of the Availability Obligation in the Belgian CRM. It provides the background for design decisions and elaborates how certain elements of the Availability Obligation have evolved over time.

# **1.2 Scope and structure of the present design note**

#### 1.2.1 Legal framework

This design note serves to explain the design concepts proposed for the Belgian CRM concerning Availability Obligation aspects. Article 7undecies § 12 of the Belgian Electricity Law<sup>1</sup> states the following on this aspect (own translation from the law):

"After consultation of the grid users, the transmission system operator submits the market rules of the capacity remuneration mechanism for approval to the Regulator...

The market rules of the Capacity Remuneration Mechanism entail in particular:

(...)

3° the availability obligations (...) for capacity providers, and the penalties for violation of these obligations;

(...)"

<sup>&</sup>lt;sup>1</sup> (NL) <u>Wet van 29 april 1999 betreffende de organisatie van de elektriciteitsmarkt</u> (FR) <u>Loi du 29 avril 1999 relative à l'organisation du marché de l'électricité</u>



Furthermore, § 11 in this section of the law reads:

"...During the entire period of delivery of capacity, the transmission system operator will verify the availability of the contracted capacity, in accordance with the market rules of the capacity remuneration mechanism intended in paragraph 12."

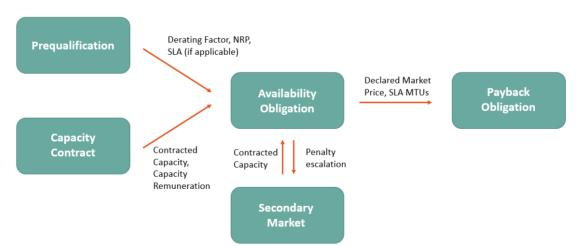
This means that the law appoints to Elia the task of proposing the CRM Market Rules – to be approved by CREG – and also the execution of the availability verification during the Delivery Period.

The details for Availability Obligations will be mainly governed by the CRM Functioning Rules and further described in the Capacity Contract. Article 7undecies § 11 also gives a framework for this contract:

"The transmission system operator closes a Capacity Contract with the Capacity Provider. The Capacity Contract describes the rights and obligations of the Capacity Provider, in particular (...) the availability obligation.

(...)

The Capacity Contract is in accordance with the market rules of the Capacity Remuneration Mechanism intended in paragraph 12. The standard Capacity Contract is approved by the Regulator, upon proposal of the transmission system operator, and published on the website of the transmission system operator (...)."



## 1.2.2 Availability Obligation in the broader framework of the CRM

Figure 1: Availability Obligation and links to other CRM topics

The topic of the Availability Obligation interacts with many other elements of the CRM design. In particular the topics Derating Factors, Secondary Market and Prequalification Requirements – as indicated in the figure above – link strongly with the Availability Obligation and will be referred to throughout the text. The reader wishing to learn more about these topics is invited to read the respective design notes.

The Availability Obligation also forms a part of the larger view of the "Capacity Product",



i.e. the functioning of a Capacity Market Unit (CMU) once it has been contracted in a CRM. The Availability Obligation plays a specific role and function in the Capacity Product that fits together with the other elements that compose the CRM design.

It is useful to highlight again the different classifications of CMUs as distinguished during Prequalification. In particular, whether or not a unit is Daily Schedule or Non-daily Schedule on the one hand and Energy Constrained or Non-energy Constrained on the other greatly impacts how the Availability Obligation is applied.

Furthermore, section 2 defines objectives the Capacity Product should respect, which are in line with the objectives of the Capacity Remuneration Mechanism and the Functioning Rules as defined in the Belgian Electricity Law<sup>1</sup>. It will conclude on two things:

- 1. Adequacy, cost-efficiency and no market interference are the prime objectives for the Capacity Product.
- 2. The Availability Obligation explained in this note as the prime driver of adequacy during the Delivery Period, contrary to the Payback Obligation (capturing windfall profits during the Delivery Period).

### **1.2.3 Design of the Availability Obligation**

Knowing that the main function of the Availability Obligation is guaranteeing adequacy during the Delivery Period, the design is constructed to achieve this objective.

In order to address outages and maintenance, Capacity Providers can notify Elia of Unavailable Capacity which is then taken into account in the remainder of the Availability Obligation. The design of the declaration of Unavailable Capacity is further explained in section 3.

Section 4 develops the Availability Monitoring mechanism further. It selects a triggerbased mechanism using the Day-Ahead Market Price as a reference and most appropriate to achieve the Capacity Product objectives. This leads to the definition of AMT MTUs and AMT Moments that can be monitored. It will then define a method for all participating CMUs to assess a difference between Obligated and Available Capacity at relevant moments for Monitoring of availability.

In case the Availability Monitoring leads to insufficient proof of capacity to deliver energy when needed (i.e. Proven Availability) for certain CMU's, they are prone to Availability Tests. These are explained in section 5.

Both in the framework of the Availability Monitoring and the Availability Tests, an Available Capacity and Obligated Capacity is established. An Unavailability Penalty applies to a positive difference between Obligated and Available Capacity not covered in the Secondary Market. This is referred to as "Missing Capacity". Section 6 presents the method for calculating this penalty. Next to a proportional formula to this difference, it foresees modalities for the escalation of penalties.



# **2 Definition of the capacity product**

The Capacity Product is defined as the complete set of rules and regulations that drive the behavior and performance of contracted capacity in the CRM. It thus entails the functioning of Capacity Market Units in the Capacity Remuneration Mechanism after contracting. Different forms of rules and regulations determine this:

- The Clean Energy Package
- the Belgian Electricity Law<sup>1</sup>
- the various Royal Decrees concerning the CRM
- the CRM Functioning Rules
- The Capacity Contract

In essence, the Capacity Product provides the right signals and incentives to achieve the desired objectives from the Capacity Product. Article 7undecies of the Belgian Electricity Law<sup>1</sup> provides a basis for these objectives (own translation):

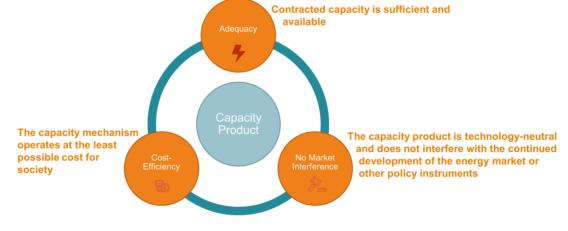
- § 3. "The level of security of supply to be achieved predetermined before the CRM shall correspond with the demand curve..."
- §1: "...The CRM shall be designed so that the cost is as low as possible"

This means that the overall objective of the CRM for Belgium is to ensure a level of Security of Supply at the lowest cost possible. Both "Adequacy" and "Cost-Efficiency" are therefore considered as the first two primary objectives for the Capacity Product.

A third primary objective of the Belgian CRM is "No Market Interference". This follows from the Clean Energy Package, which imposes that capacity mechanisms ensure among others:

- Technology neutrality of the mechanism
- Level playing field for all participants
- Limit the market distortions caused by a CRM

Figure 2 summarizes the three principal objectives of the capacity product.







Before treating the Availability Obligation design, it is useful to define their role in the bigger picture of the capacity product. It is important to keep in mind that they only come into play after selection of a CMU in the auction and signature of the Capacity Contract. However, the interaction with other design elements applying at that point are also of importance. Particularly, the Pre-Delivery Monitoring and Payback Obligation have also their characteristics/boundaries and also serve objectives. They will thus also influence the aforementioned functioning of the Capacity Market Units. The boundaries and objectives of each of these elements thus warrant a clear definition.

In this light, the design considers the Availability Obligation as the **prime driver for adequacy during the Delivery Period**, by ensuring the availability of CMUs at adequacy-relevant moments. Figure 3 gives a summary of the relationship between Availability Obligations and Penalties, Pre-Delivery Monitoring and the Payback Obligation.

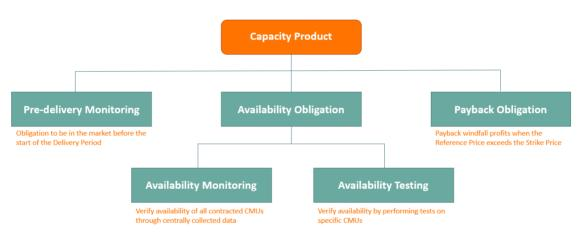


Figure 3: Summary of the different obligations of the Capacity Product

The Pre-Delivery Monitoring serves a twofold purpose:

- For Existing CMUs, to ensure that they remain in the market; and
- For Additional and/or Virtual CMUs, to ensure entry into market.

It takes place in the period starting from signature of the Capacity Contract right up until the Delivery Period. From this point onwards, the Availability Obligation will take over.

The remainder of this design note will treat the cases where a CMU has successfully completed the Pre-delivery Monitoring and undergoes the Availability Obligations as from the start of the Delivery Period.

In parallel to the Availability Obligation, the Payback Obligation characterized by the Strike Price and Reference Price applies throughout the Delivery Period. The design note on the Payback Obligation contains the details of this specific component of the Belgian CRM. In general, the Availability Obligation and the Payback Obligation are complementary to each other.



# **3 Unavailable Capacity & Scheduled Maintenance**

As highlighted in section 2, the CRM aims to not interfere with normal market behaviour. As a result, Elia recognizes that occasional unavailabilities are inherent to participation to the energy markets and provides the possibility to notify Elia of such Unavailabilities.

In addition to not interfering with normal market behaviour, another cornerstone of the capacity product is ensuring adequacy. To that extent the framework of the declaration of Unavailable Capacities provides incentives to still be available when the system needs them.

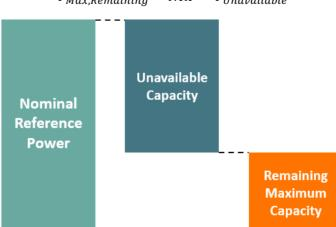
The Belgian CRM provides two frameworks that interact with each other:

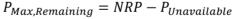
- Unavailable Capacity allows Capacity Providers to notify Elia of outages and shorter maintenance.
- Scheduled Maintenance gives Capacity Providers the possibility to declare longer periods of unavailability when this is known some time in advance.

# 3.1 Unavailable Capacity

The framework of Unavailable Capacity allows Capacity Providers to notify Elia in case of a planned short-term outage, a forced outage, or any other limitation on the capacity of the unit relative to the Nominal Reference Power. A Capacity Provider must notify Elia of such unavailability as soon he becomes aware of it. The notification is performed to Elia through the CRM IT interface, it is an additional notification on top of the regular REMIT obligations.

The result of a notification is the **Remaining Maximum Capacity**, which expresses how much of the Nominal Reference Power remains after taking into account the Unavailable Capacity. It is represented by the following formula and figure:





The Remaining Maximum Capacity plays an important role in the remainder of the

Figure 4: illustration of Remaining Maximum Capacity



Availability Obligation. In case no Unavailable Capacity is declared, the Remaining Maximum Capacity equals the Nominal Reference Power.

In its notification of Unavailable Capacity, the Capacity Provider can indicate whether he wished for it to be applied as **Announced or Unannounced Unavailable Capacity**:

- Announced Unavailable Capacity can be notified for a maximum of 75 Working Days throughout the Delivery Period per CMU, of which maximum 25 Working Days during the Winter Period.
- Unannounced Unavailable Capacity can be notified without limitations throughout the Delivery Period.

In doing so, the design of Unavailable Capacity serves a twofold purpose. On the one hand, Announced Unavailable Capacity leads to a reduction but not an exemption of Unavailability Penalties, should these occur. It incentivizes Capacity Providers to correctly declare Unavailabilities, but by means of a reduced penalty the goal is that they will still minimize its duration.

On the other hand, the limitation of Announced Unavailable Capacity means it cannot be continuously used. Capacity Providers exceeding these limitations will have to resort to Unannounced Unavailable Capacity.

#### Design Recap:

Capacity Providers can notify Elia of Announced Unavailable Capacity, which leads to a reduction of penalties, should these occur.

The declaration of Unavailable Capacity depends on whether or not a CMU is Daily Schedule or not. The different designs are explained in section 3.1.1 and 3.1.2, respectively.

The reduction of the Unavailability Penalty is established by means of the distinction between Announced Missing Capacity and Unannounced Missing Capacity as per section 6.1 and the corresponding correction factor as per section 6.2.

#### 3.1.1 Unavailable Capacity for Daily Schedule CMUs

CMUs that are classified as Daily Schedule<sup>2</sup> are also subject to the Outage Planning Obligation<sup>3</sup>. As a result, Elia already disposes of detailed data concerning outages and unavailabilities of these units, and for the sake of cost-efficiency these will directly be used.

In particular, Elia uses the data the Capacity Provider submitted in its Availability Plan

<sup>&</sup>lt;sup>2</sup> <u>Terms and Conditions of the Scheduling Agent</u>

<sup>&</sup>lt;sup>3</sup> Terms and Conditions of the Outage Planning Agent



and the  $P_{max,available}$  therein to determine the Remaining Maximum Capacity. Whenever the submitted  $P_{max,available}$  drops below the level of the Nominal Reference Power this is automatically considered by Elia as a notification of Remaining Maximum Capacity.

#### **Design Recap:**

For Daily Schedule CMUs, the notification of Unavailable Capacity happens automatically based on their Outage Planning. The choice between Announced or Unannounced Unavailable Capacity is done through the CRM IT interface.

#### 3.1.2 Unavailable Capacity for Non-daily Schedule CMUs

Since Non-daily Schedule CMUs are not subject to the Outage Planning Process, Elia does not dispose of data regarding their unavailabilities. Capacity Providers of Non-daily Schedule CMUs can submit their notifications of Unavailable Capacity via the CRM IT Interface.

Note that Non-daily Schedule CMUs can, on a voluntary basis, follow the Outage Planning Process. In that case they can notify Elia of this so that their unavailabilities are processed automatically as well according to section 3.1.1.

#### Design Recap:

Non-daily Schedule CMUs notify their Unavailabilities manually via the CRM IT interface.

## **3.2 Scheduled Maintenance**

Whereas regular Unavailable Capacity serves for short-term unavailabilities, longer unavailabilities that are known longer in advance can be notified to Elia in the framework of Scheduled Maintenance.

Regular Unavailable Capacity as explained in section 3.1 only results in a reduction but not an exemption of possible Unavailability Penalties. This is done deliberately to still provide Capacity Providers with an incentive to resolve any outages as soon as possible.

In contrast, Scheduled Maintenance provides Capacity Providers with a possibility to be exempted from potential Unavailability Penalties if they notify Elia enough in advance and when it does not take place during the winter period. Scheduled Maintenance helps to maintain the unit in mint condition and prevent unexpected outages during the winter period, where they could prove much more impactful.

Scheduled Maintenance can be used for a maximum of 20 calendar days, and must always be used outside of the winter period. Using days for Scheduled Maintenance consumes days from the 'budget' of days that can also be used for Announced Unavailable Capacity as explained in section 3.1.



#### **Design Recap:**

Capacity Providers can notify Elia a longer time in advance of Scheduled Maintenance, which leads to an exemption of Unavailability Penalties

The difference between Unavailable Capacity and Scheduled Maintenance is summarized in the figure below:

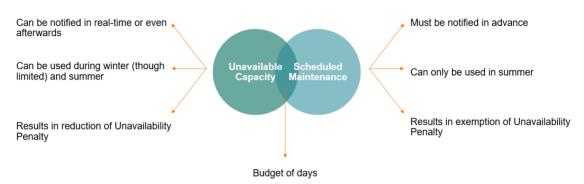


Figure 5: Unavailable Capacity and Scheduled Maintenance

The notification of Scheduled Maintenance depends on whether or not a CMU is Daily Schedule or not. The different designs are explained in section 3.2.1 and 3.2.2, respectively.

The notification of Scheduled Maintenance solely involves an indication of days where the works are supposed to take place. Any Announced Unavailable Capacity (as per section 3.1) that is then declared during these days is then automatically classified as Scheduled Maintenance.

#### 3.2.1 Scheduled Maintenance for Daily Schedule CMUs

As already explained in section 3.1.1, Daily Schedule CMUs are also subject to the Outage Planning Process. In the framework of this process, the Capacity Provider needs to submit a Revision Plan. Based on the days that are denoted in the Revision Plan as "U" (Unavailable), Elia selects the days for Scheduled Maintenance.

#### 3.2.2 Scheduled Maintenance for Non-daily Schedule CMUs

Non-daily Schedule CMUs do not necessarily participate in the Outage Planning Process. Capacity Providers of Non-daily Schedule CMUs can submit their days for Scheduled Maintenance via the CRM IT Interface.



# 4 Availability Monitoring

The Availability Monitoring forms the main mechanism for Elia to verify the availability of contracted units. To the degree to which this is possible the Availability Monitoring takes place using centrally collected data. The Availability Monitoring follows a step-wise process that is elaborated in the following sections.

Firstly, section 4.1 discusses the identification of the moments during which Elia will check availability. These **AMT Moments** are characterized as being relevant for adequacy.

In addition to the moments of monitoring, the mechanism defines the required level of availability. This will lead to the definition of **Obligated Capacity** in section 4.2. The definition of Obligation varies depending on whether or not the CMU is Energy Constrained.

Elia then establishes the **Available Capacity** at every moment of monitoring, based on the centrally collected data. The method for the determination of the Available Capacity differs depending on whether or not the CMU is Daily Schedule. This is explained in section 4.3.

# 4.1 AMT MTUs and AMT Moments

As stated previously, the moments of monitoring have to be relevant for adequacy so that an evaluation of the availability of a CMU reflect its actual contribution to adequacy. An objective manner to identify these moments is necessary. This will further be referred to as the **Availability Monitoring Trigger (AMT)**, a trigger based on the Day-Ahead price exceeding a certain level. Moments identified by this trigger are defined as **AMT Moments**. Hence, anytime the Day-Ahead price exceed the pre-defined AMT price, there is an AMT Moment.

#### **Design Recap:**

Elia can perform Availability Monitoring subsequent to an Availability Monitoring Trigger (AMT). Elia can assess the Available Capacity on all CRM-contracted capacity during the AMT Moments identified by an AMT.

Section 4.1.1 discusses the selection of the Day-Ahead price for the AMT. Subsequently, section 4.1.2 explains the determination of the AMT price level, the surpassing of which triggers an AMT Moment. Section 4.1.3 goes more into detail how such surpassing is determined and notified to market parties.

## 4.1.1 AMT based on Day-Ahead price

In a market environment like the electricity market, scarcity moments are strongly correlated with electricity market price, as this price is driven by the merit order of capacity offering to the system. The higher the market price, the less margin typically remains between production and demand and the more the system approaches



complete exhaustion of these resources (i.e. scarcity). Stated otherwise, a market price could be a good and reliable summary of the state of the system in terms of adequacy.

A market price has the extra advantage that it is a market-wide signal, for which transparent information exists available to all market parties. It also implicitly takes into account the import capabilities, as foreign offers integrate in the same merit order via the single day-ahead market coupling mechanism.

In order to be an effective signal for all market parties, it is essential that it is continuous and visible for all Belgian market participants, thereby setting a single reference for all CRM actors. To that extent, the **Belgian Day-Ahead** price is used.

There are several other advantages to using the Day-Ahead price as a scarcity indicator:

- Its transparency is attested by e.g. the numerous contract applications where it is used as a reference for transaction settlements.
- It is relevant for structural adequacy, since after Day-Ahead closure uncertainties are managed via Intraday transactions, Balancing and Ancillary Services. This is more the territory of flexibility, which is not the overall goal of the CRM. It is important to highlight that Capacity Providers that provide their capacities via the Intraday or Balancing market will still be counted as available, see also section 7.1.
- Its accessibility to market players is attested by its liquidity compared to other markets with transparent information (25-30% of the total load in Belgium).
- The interval between selling and delivery allows for participation of technologies with slow ramping and start-up constraints. Considering structural adequacy, these types of technologies definitely contributing as well. The CRM design should also accommodate these technologies, which could include slower starting generation units, but also industrial processes that could deliver demand response when timely informed.

#### **Design Recap:**

The Availability Monitoring Trigger is based on a pre-defined price threshold (the AMT Price), which needs to be surpassed on the Day-Ahead market.

#### 4.1.2 AMT Price and AMT Price calibration

In order to identify AMT Moments a price threshold is established, the **AMT Price**. Whenever the Day-Ahead price exceeds the AMT Price, Elia defines the Market Time Unit during which this happens as an **AMT MTU**. A series of consecutive AMT MTUs forms an **AMT Moment**.

The figure below serves as an illustrative example to determine AMT MTUs and AMT Moments.



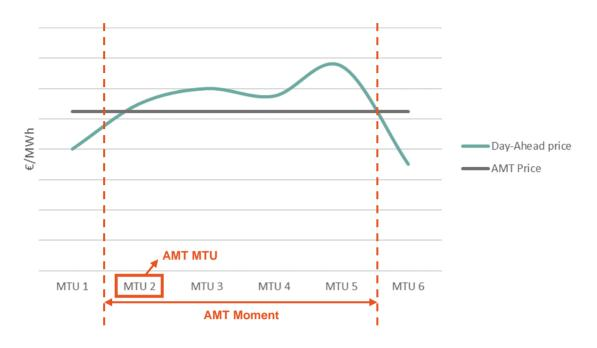


Figure 6: Determination of AMT Moments

#### 4.1.2.1 Design of the AMT Price

The AMT Price is a value that is calculated before the start of each Delivery Period. For the sake of clarity, it remains stable throughout the entire Delivery Period and applies to all contracted units.

Elia has carried out numerous analyses regarding the possibilities of an AMT Price that evolves in case of significant price fluctuations on the market. Elia will continue using a stable, single price for the following reasons:

- Only an ex-post adapted AMT Price could fully capture evolutions in the Day-Ahead price. A dynamic ex-ante adaptation (based on the data of the past month for example) will by definition always lag behind events (those effects would only be taken into account after the fact). The essence of the AMT Price is that it needs to be known in advance so that Capacity Providers know when AMT Moments take place, and as such provides little benefit compared to a static AMT Price;
- A stable AMT Price has the benefit of clarity and simplicity. Adapting the AMT Price in the course of the Delivery Period risks causing confusion among Capacity Providers;
- Seeing as an ex-post indexation, such as already existing for the Strike Price, is not possible for the AMT Price, an indexation method for the AMT Price would by default be different from the Strike Price indexation. As a result, Strike Price and AMT Price could evolve in different ways, which is confusing at best and conflicting at worst.



#### **Design Recap:**

The AMT Price is calculated and communicated before the start of the Delivery Period and does not change during the Delivery Period.

#### 4.1.2.2 Calibration of the AMT Price

The AMT Price is calibrated by Elia after the conclusion of the Y-1 Auction and ahead of the start of the Delivery Period. Elia runs the simulations of the Reference Scenario that was used for the calibration of the Y-1 Auction, where all the capacities that have been contracted in said Auction replace the capacities that were added on a hypothetical basis to attain the LOLE criterion. In doing so, Elia effectively arrives at the most accurate representation of the production mix for the Delivery Period.

During the simulations, Elia carries out a great number of parallel runs, each of which is characterized by the same scenario combined with a unique random seed of, for example, forced outages on the modeled units. As a result, each simulation year yields a unique price duration curve that represents the Belgian energy market.

Elia used the price duration curves from all of these simulation years. In particular, the AMT Price is equal to the minimum of:

- The median value of the price in each simulation year that is surpassed during one hundred hours; and
- The tenth percentile lowest value of the price in each simulation year that is surpassed during twenty hours.

Elia publishes the value of the AMT Price for each Delivery Period on its website by May 15 prior to the start of the Delivery Period. The timing of the AMT Price calibration can be summarized on the timeline below:

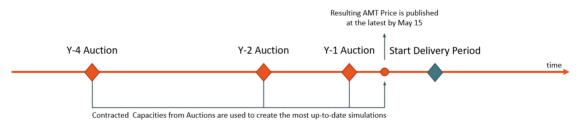


Figure 7: Auctions and calibration of the AMT Price

## 4.1.3 Enforcement of the Availability Monitoring

Whenever the AMT Price is surpassed, Elia publishes these moments online so as to inform Capacity Provider of the upcoming AMT Moment. This publication takes place within two hours of the publication of the Day-Ahead market clearing results.

It is important to note that Elia does not necessarily verify the Obligated and Available Capacity during all AMT Moments. From all the AMT Moments that are observed, Elia can verify at most thirty. This is an upper limit: on average, Elia intends to verify the Availability Moments fifteen times per year.



#### **Design Recap:**

An AMT Moment signifies that Elia can enforce the Availability Monitoring, but Elia will do this at most thirty times per Delivery Period.

# 4.2 Obligated Capacity

The Obligated Capacity, also noted as  $P_{Obligated}$ , establishes the amount the capacity that a contracted CMU is expected to provide during scarcity-relevant moments.

The goal of this paragraph is to define the capacity required at AMT moments from each CMU. Therefore, it will define the rules to establish the "Obligated Capacity" or  $P_{Obligated}$  for each CMU and each AMT MTU. The CMU has to make the Obligated Capacity available at every AMT MTU individually in order to ensure adequacy. Paragraph 4.2.1 explains the motivation and application of this principle further.

Generic rules to define the Obligated Capacity apply to all CMUs. In order to ensure the contracted adequacy, the obligation needs to be consistent with how the adequacy model takes the CMUs into account, i.e.: considering the derating factors. For this, there is a difference between non-energy constrained and energy constrained CMU's, further explained in sections 4.2.2 and 4.2.3 respectively.

The Monitoring Mechanism will then compare this with the measured Available Capacity (section 4.3) to assess any volume that is liable to an Unavailability Penalty in section 6.

#### **Design Recap:**

The Obligated Capacity establishes the amount of capacity the CMU is expected to contribute during the AMT Moments.

#### 4.2.1 Ensuring adequacy during each MTU

A system is adequate when the capacity in the system is able to cover the load at any time in line with the reliability standard. This is why the CRM Auctions procure a derated volume covering peak demand up until a reliability standard. Therefore, to be adequate, the market should be able to rely on this volume of capacity at adequacy-relevant moments.

The Availability Monitoring mechanism serves as a verification that the procured capacity could indeed respond to a market signal in day-ahead in order to meet the demand. This means that every CMU should make at least the capacity for which they have been contracted available to the market. Moreover, they should do so at every AMT MTU, as insufficient capacity at one AMT MTU could cause an adequacy issue. Figure 8 illustrates this principle. The volume required to be available for a specific AMT MTU is referred to as the Obligated Capacity.



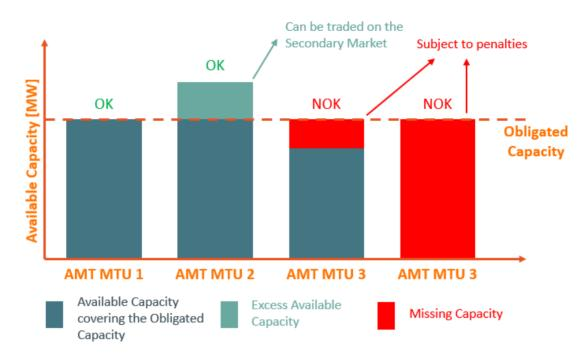


Figure 8: Conceptual illustration of Obligated Capacity for each AMT MTU (i.e. for non-energy-constrained CMU's

It is important to note that the AMT MTUs are the moments for which the capacity was contracted in the first place. Any unavailability during these hours detracts from the contracted service. For this reason, Availability Monitoring will apply regardless of forced outages. The attentive reader will remember that this relates to the notification of Unavailable Capacity as per section 3.1. Indeed, the Availability Obligation holds even when such a notification took place, but the penalties are less severe as per section 6.2. The obligation is also not load-following, since the check is on availability of capacity, not delivery of energy. This means that the Obligated Capacity does not increase further when scarcity grows more severe.

Section 4.2.3.1 defines the rules for measuring Available Capacity in the Availability Monitoring Mechanism. In case of Missing Capacity – i.e. a positive difference between Obligated and Available Capacity not covered in the Secondary Market – a penalty could apply, as section 6 describes. To avoid such a penalty, the CMU could instead source the missing capacity on the Secondary Market of the CRM. Oppositely, "AMT MTU 2" in Figure 8 illustrates that a CMU could also be available beyond their Obligated Capacity during AMT MTUs. In this case, the excess capacity can be sold on the Secondary Market.

At a system level, this creates an incentive to maximize available capacity during AMT MTUs. Therefore, this design principle incentivizes system adequacy at all AMT MTUs.

#### **Design Recap:**

The Obligated Capacity is established at every AMT MTU individually.

The determination of the Obligated Capacity differs depending on whether the CMU is



Non-energy Constrained or Energy Constrained, which is explained in section 4.2.2 and 4.2.3, respectively.

## 4.2.2 Obligated Capacity for non-energy constrained CMUs

For these CMU types, the duration of the AMT moment (i.e. the number of AMT MTUs) does not cause unavailability. This is why a uniform Obligated Capacity for every AMT MTUs should not affect the expected expenses and revenues.

The Derating Factor of non-energy constrained CMU's is based on statistical drivers, such as forced outage rates and – for e.g. renewable sources – climate conditions. In other words, Elia knows that on average a Non-energy Constrained CMU will be able to provide the derated volume during adequacy-relevant moments.

In the CRM Auctions, Capacity Providers can submit a bid where the volume is capped by the (Remaining) Eligible Volume, which already takes into account the Derating Factor. The Contracted Capacity resulting from the Auction is as such a derated quantity as well, and can be used to determine the Obligated Capacity.

#### **Design Recap:**

For Non-energy Constrained CMUs, the Obligated Capacity is equal to the Total Contracted Capacity, i.e. the derated capacity.

In practice, these units will be available at full capacity at some AMT moments and significantly less or not at all at others. Using the principles of Secondary Market trading as explained above, the CMUs should be able to deliver at least the Total Contracted Capacity on average.

As per section 3.2, Capacity Providers can notify Elia of periods of Scheduled Maintenance. Upon acceptance of this notification by Elia, the Obligated Capacity is reduced by the amount of capacity included in the notification. Be that as it may, the notification of unavailabilities always includes a non-derated amount of capacity. The Obligated Capacity as such takes into account Scheduled Maintenance after application of the Derating Factor.

**Design Recap:** 

The Obligated Capacity takes into account the notification of Scheduled Maintenance.

The Obligated Capacity can be described by the following formula:

 $P_{Obligated}(CMU,t) =$ 

 $Total \ Contracted \ Capacity(CMU,t) - P_{Announced,Unavailable,Maintenance}(CMU,t) \cdot Derating \ Factor(CMU,t)$ 

#### 4.2.3 Obligated Capacity for energy constrained CMU's

If a CMU is energy constrained (e.g., a battery or an industrial process which can only be stopped for a limited time), it knows beforehand that at AMT Moments lasting longer



than its energy constraint it will not be technically feasible to continuously contribute to adequacy.

To cope with this, Elia's simulations of the energy market also do not demand such a continuous contribution. It determines their contribution **according to their Service Level (SLA)** comprising the energy constraint. This constraint is characterized by:

- The maximum duration of the respective SLA category;
- One activation per day

This leads to a categorization depending on the service the asset can provide. The Derating Factors are calculated based on the simulated availability of a unit with such a SLA during scarcity, thereby taking into account one activation per day.

	Doroting Easter <sup>4</sup>
SLA Category	Derating Factor⁴ [%]
SLA-1h	19
SLA-2h	35
SLA-3h	48
SLA-4h	57
SLA-5h	65
SLA-6h	71
SLA-7h	76
SLA-8h	81
SLA-9h	86
SLA-10h	89
SLA-11h	93
SLA-12h	95
SLA unlimited	100

Table 1: SLAs for Energy Constrained CMUs

In order to be adequate, it is sufficient that these CMU types make their capacity available as long as their energy is not depleted. However, at such moments, the system requires the non-derated capacity, as opposed to the derated capacity in case of Non-

<sup>&</sup>lt;sup>4</sup> Based on Elia's proposal in the 2023 calibration report for the 2024 Y-4 Auction with Delivery Period 2028-2029. Note that Derating Factors are calculated anew for each Delivery Period and for every Auction individually.



energy Constrained CMUs.

#### **Design Recap:**

Energy Constrained CMUs are characterized by their SLA, determining how long they can contribute with their non-derated capacity to adequacy.

Figure 9 illustrates this principle for a CMU with a Service Level Agreement of 1 hour. Even though the AMT Moment lasts for 2 hours (i.e. 8 MTUs) the CMU only has an Obligated Capacity for the duration of its SLA. For all other MTUs, no Obligated Capacity is applied. The unit might "re-charge" during AMT MTU 5-7 to supply a small amount of excess capacity during AMT MTU 8.

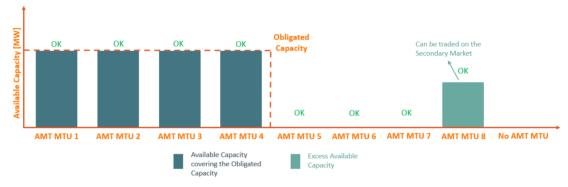


Figure 9 Example of Energy Constrained Obligated Capacity

The subset of MTUs during which the Obligated Capacity is applied for Energy Constrained CMUs are called the **SLA MTUs**. The determination of SLA MTUs is carried out following the methodology set out in section 4.2.3.1.

A Capacity Provider has the freedom to choose an SLA-category that is lower than its actual technical specifications. In that case the unit will normally have more spare capacity to offer on the Secondary Market, but a less advantageous Derating Factor (see also Table 2) means that he will have contracted less remuneration for the same capacity in the first place.

#### **Design Recap:**

Elia determines the SLA MTUs for each Energy Constrained CMU based on their market behaviour. Notwithstanding ex-post Secondary Market Transactions, Obligated Capacity is only applied to Energy Constrained CMUs during their SLA MTUs

As said, an Energy Constrained CMU can acquire additional Contracted Capacity on the Secondary Market. This can impact the Obligated Capacity in different ways, depending on whether the Secondary Market Transaction is considered ex-ante or ex-post.

- In case of ex-ante Secondary Market Transactions the capacity involved in the Transaction is expressed as a derated quantity. Similar to capacity contracted on the Primary Market, this capacity then needs to be divided by the relevant Derating Factor in order to be correctly considered for the Obligated Capacity.
- In case of ex-post Secondary Market Transactions the capacity involved in the



Transaction needs to be delivered regardless of the Derating Factor. As a result, the involved capacity need not be divided by the Derating Factor since the energy constraint – which is the prime reason for the derating factor – is not relevant to assess the past performance.

In practice, this can result in two different cases:

- In case the Transaction Period of the ex-post Secondary Market Transaction coincides with the SLA MTUs, the involved capacity is added to the Obligated Capacity that the CMU had to provide anyways based on its already existing obligations;
- In case the Transaction Period of the ex-post Secondary Market Transaction falls outside of the SLA MTUs, there originally was no Obligated Capacity. Seeing as the Capacity Provider deliberately engaged in an ex-post Transactions he knows that he had some excess availability, meaning that it allows Elia to, exceptionally, impose an Obligated Capacity outside of the SLA MTUs.

All that being considered, the Obligated Capacity for Energy Constrained CMUs **during the SLA MTUs** can be described by the following formula:

 $P_{Obligated}(CMU,t) =$ 

 $\frac{Total \ Contracted \ Capacity_{ex-ante}(CMU,t)}{Derating \ Factor(CMU,t)} + Contracted \ Capacity_{ex-post}(CMU,t)$ 

 $-P_{Announced,Unavailable,Maintenance}(CMU,t)$ 

Outside the SLA MTUs only the ex-post Transactions are taken into account. As such, the Obligated Capacity **outside SLA MTUs** is equal to:

 $P_{Obligated}(CMU, t) = Contracted Capacity_{ex-post}(CMU, t)$ 

#### **Design Recap:**

The Obligated Capacity for Energy Constrained CMUs is equal to the non-derated Contracted Capacity during its SLA MTUs.

#### 4.2.3.1 Determination of SLA MTUs

As discussed in section 4.2.3, the service of Energy Constrained CMUs is limited to:

- the duration of its Service Level Agreement; and
- one activation per day;

In case the AMT Moments observed over one day exceed either of these limits, Elia determines a subset of these AMT Moments, the SLA MTUs. Only during these SLA MTUs an Obligated Capacity is imposed, notwithstanding ex-post Secondary Market Transactions.



The SLA MTUs are largely determined based on the behaviour of the CMU. Elia assumes that, seeing as the Energy Constrained CMUs react to market price signals, their dispatch based on said price signals is also the most effective contribution towards security of supply.

The SLA MTUs are automatically calculated by Elia and do not require specific input from the Capacity Provider.

The methodology for the determination of the SLA MTUs differs depending on whether it concerns a Daily Schedule CMU or Non-daily Schedule CMU. The underlying steps and logic remain the same:

- 1. Elia retains all AMT Moments
- 2. For each AMT Moment identified in step 1, Elia looks at the length of the AMT Moment:
  - a. In case the AMT Moment is shorter or equal to the duration of the CMU's SLA Elia retains all AMT MTUs of the AMT Moment;
  - b. In case the AMT Moment is longer than the duration of the CMU's SLA Elia retains the set of consecutive AMT MTUs with the highest average activation, based on either the Daily Schedule or the Required Volume (see section 4.3.2.1), thereby not exceeding the SLA of the CMU.
- 3. From the sets of AMT MTUs identified in step 2, Elia retains the one single set with the highest average activation.
- 4. In case the average activation between sets in step 3 is the same, Elia retains the set where the highest Day-Ahead market price was observed.

In case no activation was observed over the entire day for the CMU, Elia considers all observed AMT MTUs as SLA MTUs. At first glance this might seem in contradiction of the limitations set out in the beginning of this section. However, as will be discussed in section 4.3 Elia will consider the CMU's capacity as Unproven Availability in these situations.

#### **Design Recap:**

The SLA MTUs are automatically determined based on the CMUs strongest reaction to the market price signal.

The example below explains the importance of each of these steps. In this hypothetical example, both AMT MTUs and regular MTUs take place. The CMU has a SLA of 1 hour, i.e. four quarter hours:

\_\_\_\_\_\_\_\_\_\_\_\_\_\_\_\_\_\_



Figure 10: MTUs for SLA MTU determination

Following step 1, Elia selects all AMT Moments, i.e. all consecutive sets of AMT MTUs.



Figure 11: selection of all AMt MTUs

Following step 2, Elia looks at each selected AMT Moment individually. When the Moment is shorter than the SLA duration (four quarter hours), it is selected entirely.

- The second and third AMT Moment lasts three and two AMT MTUs, respectively. This means that they are shorter than the SLA duration and are selected entirely.
- The first AMT Moment is longer than the SLA duration. Elia selects the consecutive set within the AMT Moment with the highest activation. For Daily Schedule CMUs, this is based on the Daily Schedule. For Non-daily Schedule CMUs this is based on the Required Volume. In this example, the middle four MTUs are retained.

After this step, the first criterion of Energy Constrained CMUs, namely that an activation cannot be longer than their SLA, is satisfied.



Figure 12: selection of MTUs per AMT Moment

Following step 3, from the sets retained in step 2 Elia retains the single set with the highest average activation over that set. In this example, this means the second AMT Moment is selected for the SLA MTUs.

After this step, the second criterion of Energy Constrained CMUs, namely that only one activation per day can take place, is satisfied.



Figure 13: selection of SLA MTUs

The exact determination of SLA MTUs differs slightly depending on whether the CMU is Daily Schedule or not. These are each treated in the following sections.

#### 4.2.3.1.1 Determination of SLA MTUs for Daily Schedule CMUs

The determination of activations takes place based on the information provided by the Capacity Provider in the Daily Schedule.

The methodology for the determination of SLA MTUs for Daily Schedule CMUs then looks as follows:

- 1. Elia retains all AMT Moments
- 2. From each AMT Moment identified in step 1:



- a. In case the AMT Moment is shorter or equal to the duration of the CMU's SLA Elia retains all AMT MTUs of the AMT Moment;
- b. In case the AMT Moment is longer than the duration of the CMU's SLA Elia retains the set of consecutive AMT MTUs where the Capacity Provider submitted the highest activation in its Daily Schedule.
- 3. From the sets of AMT MTUs identified in step 2, Elia retains the one single set with the highest average Measured Power.
- 4. In case the average Measured Power between sets in step 3 is the same, Elia retains the set where the highest Day-Ahead market price was observed.

#### 4.2.3.1.2 Determination of SLA MTUs for Non-daily Schedule CMUs

The determination of activations takes place based on the Declared Prices (see also section 4.3.2.1). In particular, the Declared Prices allow Elia to determine the Required Volume that is expected to react to market prices.

The methodology for the determination of SLA MTUs for Non-daily Schedule CMUs then looks as follows:

- 1. Elia retains all AMT Moments
- 2. From each AMT Moment identified in step 1:
  - a. In case the AMT Moment is shorter or equal to the duration of the CMU's SLA Elia retains all AMT MTUs of the AMT Moment;
  - b. In case the AMT Moment is longer than the duration of the CMU's SLA Elia retains the set of consecutive AMT MTUs with the highest average Required Volume.
- 3. From the sets of AMT MTUs identified in step 2, Elia retains the one single set with the highest average Active Volume as per section 4.3.2.3.
- 4. In case the average Active Volume between sets in step 3 is the same, Elia retains the set where the highest Day-Ahead market price was observed.

# 4.3 Available Capacity

The Obligated Capacity as established in section 4.2 must be covered by Available Capacity. The latter expresses the amount of capacity that a CMU contributes at a given moment to security of supply.

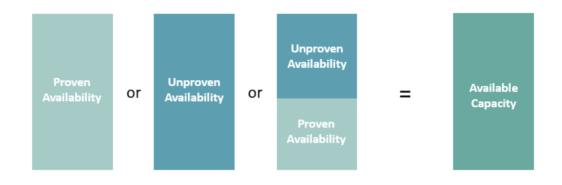
However, the CRM remunerates availability, not sheer Measured Power. From that perspective Elia makes the distinction between **Proven Availability** and **Unproven Availability**.

The determination of Proven and Unproven Availability depends on the type of CMU as well as the specific situation and is elaborated in the following sections. As a general rule of thumb however, one can say that Proven Availability is established once the availability is backed up by actual Measured Power, whereas the opposite is true for Unproven Availability.

It is important to note that both Proven and Unproven Availability counts equally towards



Available Capacity. As illustrated in the figure below, a CMU can have complete Proven Availability, complete Unproven Availability or any combination of the two, and Elia will equally consider them as Available Capacity.



#### Figure 14: Proven and Unproven Availability for Available Capacity in Availability Monitoring

Be that as it may, Elia wants to avoid a situation where it pays remuneration to a unit that is never observed in the market. To that extent, when Elia continuously observes large quantities of Unproven Availability it might subject a CMU to a dedicated Availability Test to demonstrate its availability, as explained in section 5.

#### **Design Recap:**

Available Capacity represents the amount of capacity a unit contributes to the system. It can be either Proven or Unproven.

In addition to trading on energy markets and acquiring inframarginal rents, there are also other options by means of which a CMU can contribute to security of supply. These include participation in frequency-related Ancillary Services and Redispatching Services. Participation in these services is not necessarily reflected in the Measured Power of a CMU. Indeed, a unit that is contracted in an Ancillary Services reservation will on purpose hold back capacity and will not be present in the market, but this does not mean it is unavailable. As a result, Elia carries out corrections for participation in these services.

#### **Design Recap:**

The determination of the Available Capacity takes into account participation to ancillary services and redispatching services.

The determination of the Available Capacity differs depending on whether the CMU is a Daily Schedule CMU of Non-daily Schedule CMU, which is explained in section 4.3.1 and 4.3.2, respectively.

#### 4.3.1 Available Capacity for Daily Schedule CMUs

As already highlighted in section 3.1.1 Daily Schedule CMUs are subject to the Outage Planning Process and the Schedule Obligation. In order to reduce the administrative



burden for Capacity Providers. Elia directly uses the information provided by Capacity Providers in the framework of the Outage Planning and the Schedule.

In particular, in the Outage Planning Process the Capacity Provider needs to submit its Availability Plan, which includes the Pmax.available. In the Outage Planning Terms & Conditions<sup>5</sup>, this is defined as:

"The maximum power (in MW) as defined in the Availability Plan that the Delivery Point can inject into (or take off) the ELIA Grid for a certain guarter hour, taking into account all planned restrictions in power known at the time of notification to ELIA, without taking into account any participation of the Delivery Point in the provision of Balancing Services."

Moreover, the Daily Schedule is defined in the Scheduling Terms & Conditions<sup>6</sup> as:

"The set of values (in MW), on a quarter-hourly basis, representing the most accurate expected Injection and/or Offtake by a Delivery Point for a considered Day, without taking into account any participation of the Delivery Point in the provision of Balancing Services or RD Service."

Both of these concepts are defined on a Delivery Point level. However, as per the Prequalification requirements Daily Schedule Delivery Points are not allowed to aggregate, meaning that both the  $P_{max,available}$  and the Daily Schedule can be directly used for a CMU.

As a result, the *P<sub>max.available</sub>* expresses how much capacity a unit <u>can</u> provide at any given guarter hour, whereas the Daily Schedule represents the amount that actually will be provided. This allows Elia to use both metrics to distinguish between Proven and Unproven Availability. The total Available Capacity is set by the  $P_{max,available}$ . The proportion that is actually delivered according to the Daily Schedule is considered as Proven Availability, any remaining part is viewed as Unproven Availability. This is also illustrated in Figure 11:

 <sup>&</sup>lt;sup>5</sup> Terms and Conditions of the Outage Planning Agent
 <sup>6</sup> Terms and Conditions of the Scheduling Agent



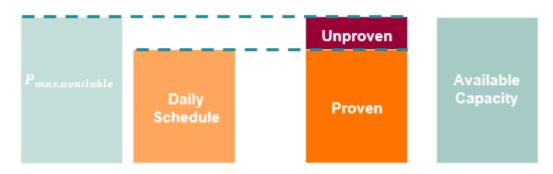


Figure 15: Proven and Unproven Availability for Daily Schedule CMUs

The amount of Proven Availability might still be corrected in case of participation in frequency-related Ancillary Services or Redispatching Services.

#### Design Recap:

Available Capacity for Daily Schedule CMUs is based on their Availability Plan and Daily Schedule.

#### 4.3.2 Available Capacity for Non-daily Schedule CMUs

Non-daily Schedule CMUs are not subject to the Outage Planning or Scheduling Process. As a result, Elia does not dispose of the same level of information allowing to calculate the Available Capacity, let alone the Proven and Unproven Availability.

In order to properly assess CMUs' Availability, Elia provides the framework of the Declared Prices.

#### 4.3.2.1 Declared Prices

The Declared Prices allow Capacity Providers to submit a value representing their variable activation cost to Elia. From the moment the market price exceeds this Declared Price, Elia then knows that the CMU is expected to react to this price signal and will provide Proven Availability. When the Declared Price is not surpassed, the CMU's capacity is considered as Unproven Availability. Note that this data is treated as strictly confidential and will never be shared.

The surpassing of the Declared Prices leads to the establishment of the **Required Volume**, i.e. the amount of capacity that is expected to react to the market price signal based on the Declared Prices. Elia will monitor whether this Required Volume was actually observed in the market and will apply penalties when this is not the case.

The framework of the Declared Prices offers a wide variety for Capacity Providers to suit the specific behaviour of the CMU. The specific options for the Declared Prices are explained in the following sections. It's important to note that in order for the Availability Obligation to function, the CMU needs at least one value for the Declared Price as established in section 4.3.2.1.1. Any additional submitted information on top of that (as per section 4.3.2.1.2, 4.3.2.1.3 and 4.3.2.1.4) is optional.



#### **Design Recap:**

The Declared Prices represent the variable costs of the CMU and allow Elia to determine how much a CMU is expected to react to a price signal.

#### 4.3.2.1.1 "main" Declared Price

The Capacity Provider has to submit at least a single Declared Price that is related to the Day-Ahead market. The Required Volume linked to this single Declared Price is the NRP of the CMU. In other words, whenever the Declared Price is surpassed on the Day-Ahead market, the CMU is expected to deploy its full Nominal Reference Power.

The Nominal Reference Power (and as such, the Required Volume) can, depending on the situation, exceed the Obligated Capacity that has been established based on section 4.2. However, as discussed previously, a Capacity Provider can valorize any availability in excess of its Obligated Capacity via a Secondary Market Transaction. As a result the entire CMU is monitored, but penalties are only applied in case the availability drops below the level of the Obligated Capacity.

The example below highlights the Required Volume as a result of the comparison between the Day-Ahead market price and the Declared Price.



Figure 16: Required Volume as a result of surpassing of the Declared Price

#### **Design Recap:**

A Non-daily Schedule CMU is obliged to submit a single Day-Ahead Declared Price. When this price level is exceeded, the CMU is expected to dispatch.

#### 4.3.2.1.2 Declared Prices for separate price references

Elia recognizes that a CMU might not only react to price signals on the Day-Ahead market. Indeed, some units are also present on Intraday or Balancing markets.

Additionally, CMUs could have slightly different variable costs for these respective price references. For example, a unit might keep an eye on the imbalance prices, but only react when they are significantly higher due to an extra cost associated with the shorter reaction times.

Elia as such provides the possibility to submit a separate Declared Price for both Intraday



and Balancing, on top of the obligatory "main" Declared Price for Day-Ahead. Whenever the Declared Price on either Day-Ahead, Intraday or Balancing is exceeded the Required Volume is equal to the NRP.

#### Design Recap:

A Non-daily Schedule CMU has the possibility to declare different Declared Prices for Day-Ahead, Intraday or Balancing markets.

#### 4.3.2.1.3 Partial Declared Prices

The CRM allows for the participation of Aggregated CMUs, i.e. CMUs that consist out of multiple Delivery Points. These separate Delivery Points can have different variable costs and react to different price levels on the market. Indeed, it could occur that some Delivery Points react and some don't, resulting in a partial activation of the NRP.

To capture such partial activations Elia provides the possibility to submit Partial Declared Prices. This is a set of incremental price levels along with the cumulative volume that reacts to that price, which is called the Associated Volume. It essentially allows Capacity Providers to provide their very own merit order of an aggregated CMU. This is also highlighted in Figure 22.



Figure 17: Partial Declared Prices and resulting Required Volume

In Figure 22 on the graph on the right, a price of 120 €/MWh is reached on the market. The Required Volume of the CMU is then equal to 10 MW, namely the highest Associated Volume for which the Partial Declared Price is exceeded.

#### **Design Recap:**

A Non-daily Schedule CMU has the possibility to submit partial Declared Prices that trigger partial activations of the CMU.

#### 4.3.2.1.4 Declared Prices throughout the day

Variable costs of a CMU might vary throughout the day, depending on for example fuel spot prices.



Rather than submitting one single Declared Price to Elia, Capacity Provider as such have the possibility to submit a time series of Declared Prices for the entire day, where the values vary in function of their own variable cost. An activation is only expected when the market price exceeds the Declared Price for that particular quarter hour in the time series, as shown in the example below:

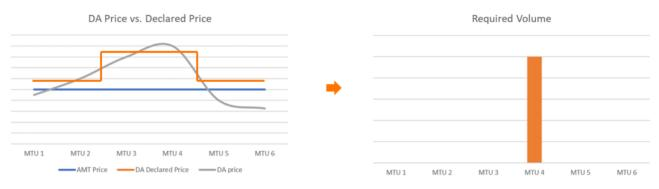


Figure 18: fluctuating Declared Price and resulting Required Volume

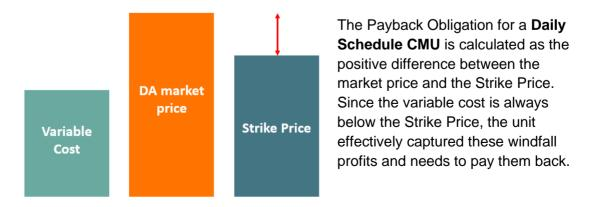
#### **Design Recap:**

A Non-daily Schedule CMU has the possibility to submit a timeseries of Declared Prices where values can fluctuate throughout the day

#### 4.3.2.2 Declared Market Price

Without going too much into detail, alongside the Availability Obligation a CMU is also subject to the Payback Obligation in order to pay back any windfall profits. These are defined as the positive difference between the price observed on the market and the Strike Price.

As per the Royal Decree Methodology, the Strike Price is always higher than the variable cost of any Daily Schedule CMU. However, in some cases, Non-daily Schedule CMUs might have a running cost that exceeds the Strike Price. Applying the Payback Obligation in these cases would require these units to payback windfall profits that they never captured in the first place, thereby prohibiting their participation in the CRM. This is also shown below:







If the Payback Obligation for a **Nondaily Schedule CMU** is calculated, it is possible that its variable cost exceeds the Strike Price. The unit as such might not have activated and captured a windfall profit during payback events, and it would be incorrect to apply the Payback Obligation.

To properly apply the Payback Obligation, Elia calculates the Declared Market Price, i.e. the variable cost a CMU incurred to provide its Required Volume determined based on the Declared Prices. In the calculation of the Payback Obligation, the positive difference is taken between the Day-Ahead market price and the maximum between the Strike Price and the Declared Market Price. The application of the Declared Market Price is shown in Figure 23 below.



Figure 19: Payback Obligation based on the Declared Market Price

Based on the Declared Prices, Elia can determine the Declared Market Price as the variable cost of the unit. The payback is then calculated as the difference between the Day-Ahead market price and the maximum between the Declared Market Price and the Strike Price.

#### **Design Recap:**

The Declared Market Price represents the variable cost that is incurred for an activation by the CMU, and is primarily used in the Payback Obligation.

The determination of the Declared Market Price takes place based on the Declared



Prices submitted by the Capacity Provider. The starting point of the determination of is the Required Volume determined as described in section 4.3.2.1. It is equal to the (partial) Declared Price on the Day-Ahead market for which the Associated Volume is equal to the Required Volume.

In case the Required Volume is equal to the NRP, the Declared Market Price is equal to the "main" Day-Ahead Declared Price.

In case the Required Volume involves a partial activation, the Declared Market Price is equal to the partial Declared Price linked to the Required Volume. Figure 24 includes an example for this case.

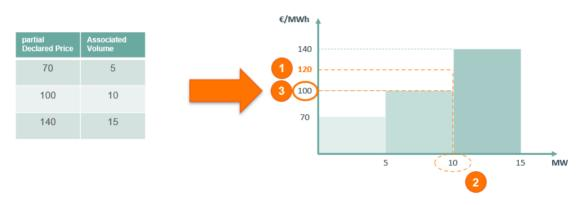


Figure 20: Declared Market Price determination in case of partial activation

In the figure above, as a first step, the market clears at a price of 120 €/MWh. This leads to a Required Volume of 10 MW. Correspondingly, the partial Declared Price linked to this volume is 100 €/MWh. This is the Declared Market Price in this particular example.

#### 4.3.2.3 Active and Passive Volume

Non-daily Schedule CMUs include units that contribute to adequacy by injection or by the potential reduction of offtake. Whereas injection can be assessed through Measured Power, reduction of offtake is less straightforward. Moreover, it would be cumbersome to, in the calculations of the Available Capacity in section 4.3.2.4, always include separate calculation methods for injection and offtake Delivery Points.

Elia as such introduces the Active Volume and Passive Volume. Both of these are calculated differently depending on whether it concerns an injection or offtake Delivery Point, but they allow Elia to simply use Active and Passive Volume for the remainder of the Available Capacity calculation without distinguishing between injection or offtake.

#### **Design Recap:**

The Active and Passive Volume are an in-between step to determine activations uniformly for both injection and offtake units.

The Active and Passive Volume are in first instance calculated per Delivery Point *i*. To obtain the total Active and Passive Volume for the CMU, the Active and Passive Volume for all Delivery Points of the CMU are summed.



The **Active Volume** is the amount of capacity that has reacted to the price signal. For injection Delivery Points it is equal to:

$$V_{Act,i}(CMU,t) = -P_{Measured,i}(CMU,t)$$

For offtake Delivery Points, the Active Volume is calculated as follows:

$$V_{Act,i}(CMU,t) = P_{Baseline,i}(CMU,t) - P_{Measured,i}(CMU,t)$$

The **Passive Volume** on the other hand is the amount of capacity that has not (yet) reacted to the price signal. For injection Delivery Points it is equal to:

$$V_{Pas,i}(CMU,t) = NRP + P_{Measured,i}(CMU,t)$$

For offtake Delivery Points, the Active Volume is calculated as follows:

$$V_{Act,i}(CMU,t) = -P_{Measured,i}(CMU,t) - UM_i(t)$$

Where  $UM_i(t)$  represents the Unsheddable Margen of Delivery Point *i*, which is a value that is submitted during the Prequalification.

For both injection and offtake units, the total Active and Passive Volume is then calculated as follows:

$$V_{Act,initial}(CMU,t) = \sum_{i=1}^{n_{DP}} V_{Act,initial,i}(t)$$
$$V_{Pas,initial}(CMU,t) = \sum_{i=1}^{n_{DP}} V_{Pas,Initial,i}(t)$$

These values are called initial since they can still be corrected for participation for frequency-related Ancillary Services or Redispatching Services as per section 7.1. Following these corrections, the final Active and Passive Volume for each CMU are determined as:

$$V_{Act}(CMU, t) = V_{Act,initial}(CMU, t) + V_{Correction,AS}(CMU, t) + V_{Correction,RD}(CMU, t)$$

$$V_{Pas}(CMU, t) = V_{Pas,initial}(CMU, t) + V_{correction,AS}(CMU, t) + V_{correction,RD}(CMU, t)$$

The Active and Passive Volumes are subsequently used to determine the Available Capacity in section 4.3.2.4.

#### 4.3.2.4 Three methods for the determination of the Available Capacity

Elia determines the Available Capacity for Non-daily Schedule CMUs based on the Active and Passive Volume as per section 4.3.2.3, and how it relates to the Required Volume based on the Declared Prices as per section 4.3.2.1.

To that extent, Elia distinguishes three separate methods for the determination of the Available Capacity that are applied in function of the Required Volume.



#### 4.3.2.4.1 Method one: Required Volume is zero

When the Required Volume is equal to zero this means that none of the Declared Prices has been exceeded by the reference price, and the unit is ceteris paribus not expected to have reacted seeing as its variable costs were not covered.

Still, Elia assumes that if the prices had been any higher, the unit would have reacted. The full NRP, thereby taking into account any declarations of unavailabilities as per section 3, is considered as Available Capacity:

 $P_{Available}(CMU, t) = P_{Max,Remaining}(CMU, t)$ 

Seeing as this Available Capacity is not backed up by any measurements, the full Available Capacity is considered as Unproven Availability, as discussed in the beginning of section 4.

#### **Design Recap:**

When based on the Declared Prices no activation is expected, the CMU has full Unproven Availability.

#### 4.3.2.4.2 Method two: Required Volume is the NRP

When the Required Volume is equal to the NRP it means that all Declared Prices of the CMU have been exceeded, and the unit is expected to dispatch with its full capacity.

The Available Capacity is in this case calculated as the minimum of the Remaining Maximum Capacity on the one hand, and the Active Volume on the other:

 $P_{Available}(CMU, t) = MIN(P_{Max,Remaining}(CMU, t); V_{Act}(CMU, t))$ 

The combination of these two elements allows Elia take into account both the dispatch that is expected based on the Declared Price, and the actually observed dispatch. Should the latter be lower compared to the former, this formula allows Elia to accurately consider it as a lower Available Capacity.

All Available Capacity determined according to this method is considered as Proven Availability.

#### **Design Recap:**

When all the CMU's Declared Prices are surpassed a full activation is expected, all of which is Proven Availability.

#### 4.3.2.4.3 Method three: Required Volume is between zero and the NRP

In case the Required Volume is between zero and the Nominal Reference Power the CMU is expected to partially dispatch in response to the price signal.

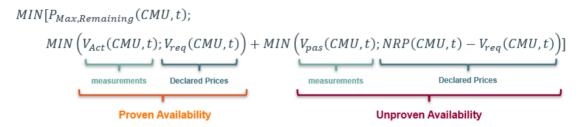
The Available Capacity is then equal to the sum the capacity that reacted to the price signal, which will be counted as Proven Availability, and capacity that did not react to the price signal which will be counted as Unproven Availability. This Availability is then constrained by the notifications of Unavailable Capacity that took place according to



section 3. It is calculated by the following formula:

$$\begin{split} P_{Available}(CMU,t) \\ = MIN(P_{Max,Remaining}(CMU,t);MIN(V_{Act}(CMU,t);V_{req}(CMU,t)) \\ + MIN(V_{Pas}(CMU,t);NRP(CMU,t) - V_{req}(CMU,t))) \end{split}$$

For the sake of clarity this formula can be broken down in the following elements:



The Available Capacity is calculated as the sum of the Proven and Unproven Availability. For both of these, Elia takes into account the dispatch that was expected based on the Declared Prices, and the volumes that were actually observed in the market. The sum of the Proven and Unproven Availability is capped by the Remaining Maximum Capacity.

The Proven Availability in case of this method is equal to the minimum of the Active Volume and the Required Volume as highlighted above, capped by the Remaining Maximum Capacity. It is summarized by the following formula:

Proven Availability(CMU, t) =  $MIN(P_{Max,Remaining}(CMU, t); MIN(V_{Act}(CMU, t); V_{req}(CMU, t))$ 

#### **Design Recap:**

When a partial activation is expected based on the (partial) Declared Prices, the CMU will have partly Proven Availability, partly Unproven Availability.



# **5 Availability Tests**

The Availability Monitoring described in section 4 aims to verify the CMU's compliance with the Availability Obligation. However, in some cases the Monitoring might not prove fully adequate to capture all nuances. For one, as already highlighted in section 4.3, high quantities of Unproven Availability make it hard to justify the remuneration when the unit is never actually observed in the market. What's more, a Capacity Provider could on purpose consistently submit very high Declared Prices that are never met by the market price, so that he never needs to react to a price signal.

To cover this possibility Elia foresees the Availability Tests. It is important to note that it serves as a last resort measure; CMUs who dutifully fulfill their Availability Obligation via the Availability Monitoring should only in extreme cases be subjected to a Test. The exceptional nature of a Test is important, seeing as any costs caused by them are to be borne by the Capacity Provider.

#### **Design Recap:**

Availability Tests are a last-resort measure to verify CMUs that are not always observed via the Availability Monitoring.

The selection for an Availability Test based on some criteria as well as some practical modalities are discussed in section 5.1. Identical to the Availability Monitoring an Obligated Capacity is established that the CMU is expected to cover with Available Capacity. These are discussed in section 5.2 and 5.3, respectively.

## **5.1 Modalities of Availability Tests**

Elia selects CMUs for an Availability Test that is approved by the CREG but not disclosed publicly. In doing so, Capacity providers cannot prepare specifically for an Availability Test.

Though classified, the selection procedure takes into account at least the following criteria:

- High amounts of Unproven Availability; and
- Previously failed Availability Tests; and
- Missing Capacity in the framework of the Availability Monitoring; and
- Bad correlations between the CMU's output and it Declared Prices in accordance with section 4.3.2.1.

A Capacity Provider is notified of a Test the day before it is supposed to take place. The Obligated Capacity is established following section 5.2, and for 24 hours the Capacity Provider has the freedom to dispatch its unit according to its own preferences. The notification of the Availability Test contains a test duration: the Capacity Provider must cover the Obligated Capacity with Available Capacity for the entirety of this test duration for it to be successful. The test duration is either one



quarter hour or the full SLA of the CMU, where the latter is only applied when a previous Test failed.

From the moment of the Test notification, the CMU is prohibited from trading obligations on the Secondary Market that have a Transaction Period covering the Test date; this would otherwise allow the CMU to reduce its Obligated Capacity.

## Design Recap:

Identical to the Availability Monitoring, the Availability Testing establishes an Available and Obligated Capacity. The selection for a Test is based on a CMU's performance during the Availability Monitoring and is notified one day in advance to the Capacity Provider.

## **5.2 Obligated Capacity**

The Obligated Capacity in the framework of the Availability Tests differs slightly from the one established in the Availability Monitoring. In the Availability Testing the nonderated Contracted Capacity is requested, thereby taking into account any notifications of Announced Unavailable Capacity that were received before the notification of the Test. As such, the Obligated Capacity is equal to:

$$P_{Obligated}(CMU,t) =$$

 $MIN\left(NRP(CMU,t) - P_{Unavailable,Announced}(CMU,t); \frac{Total \ Contracted \ Capacity(CMU,t)}{Derating \ Factor(CMU,t)}\right)$ 

The Obligated Capacity is strictly speaking only applied during the quarter hours spanning the test duration where the Available Capacity (cfr. infra) is the highest, thereby granting the Capacity Provider the freedom to select when he wishes to dispatch its unit during the Test date.

## **5.3 Available Capacity**

In the Availability Testing Elia does no longer apply the distinction between Proven and Unproven Availability. All Available Capacity must be demonstrated via Measured Power. As a first step, initial Available Capacity is determined per Delivery Point *i*. This differs depending on whether the Delivery Point provides capacity by the potential for injection or offtake.

For injection Delivery Points, this results in:

 $P_{Available,initial,i}(t) = -P_{measured,i}(t)$ 

For offtake Delivery Points, this results in:

 $P_{Available,initial,i}(t) = P_{Baseline,i}(t) - P_{measured,i}(t)$ 

The total initial Available Capacity is calculated as the sum over all Delivery Points of the CMU.



To reach the final Available Capacity corrections for frequency-related ancillary services and redispatching services are applied.

### **Design Recap:**

Available Capacity for the Availability Testing is based on the Measured Power. It also takes into account other commitments such as ancillary services or redispatching services.



# **6 Unavailability Penalties**

In both the Availability Monitoring (section 4) and the Availability Testing (section 5) an Obligated and Available Capacity is established. When the Capacity Provider fails to cover its Obligated Capacity with Available Capacity a Missing Capacity is determined which is then penalized following the principles set out here.

# 6.1 Missing Capacity

Missing Capacity can be established in two ways.

As already mentioned, Elia requires that the Obligated Capacity must be covered by Available Capacity. This is results in the Missing Capacity being the positive difference between these two parameters:

 $MAX(0; P_{Obligated}(CMU, t) - P_{Available}(CMU, t))$ 

This is also illustrated by the following figure:

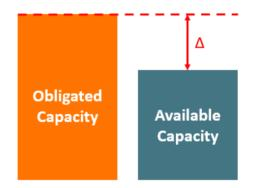


Figure 21: determination of Missing Capacity based on Obligated and Available Capacity

On the other hand, Elia also allows for units to trade obligations ex-post on the Secondary Market. In this specific case though, Elia requires that the capacity contracted ex-post is covered by Proven Availability in order to prevent gaming. From this perspective, Missing Capacity is defined as the positive difference between the expost Contracted Capacity and the Proven Availability:

```
MAX(0; Contracted Capacity_{ex-post}(CMU, t) - Proven Availability(CMU, t))
```

These two equations can then be combined in the final formula for the Missing Capacity, where the maximum is simply taken of all aforementioned elements.

MC(CMU,t) =

 $MAX(0; P_{Obligated}(CMU, t) - P_{Available}(CMU, t); Contracted Capacity_{ex-post}(CMU, t) - Proven Availability(CMU, t))$ 



## **Design Recap:**

Missing Capacity can originate from either a lack of Available Capacity compared to the Obligated Capacity, or a lack of Proven Availability compared to ex-post Secondary Market obligations.

Once the total Missing Capacity is established, Elia makes the distinction between Announced Missing Capacity and Unannounced Unavailable Capacity. This distinction is based on the Capacity Provider's declaration of Announced Unavailable Capacity as set out in section 3.1. As will be explained in section 6.2 Announced Missing Capacity will be penalized less severely compared to Unannounced Missing Capacity, effectively giving the Capacity Provider an incentive to correctly submit its declarations of Unavailable Capacity.

The Announced Missing Capacity (AMC) is defined as the part of the Missing Capacity that is covered by the Announced Unavailable Capacity. It is defined by the following formula:

$$AMC(CMU, t) = MIN(P_{Unavailable,Announced}(CMU, t); MC(CMU, t))$$

The Unannounced Missing Capacity (UMC) is then simply the remaining part of the Missing Capacity, if any:

UMC(CMU,t) = MAX(0; MC(CMU,t) - AMC(CMU,t))

This determination of the Announced and Unannounced Missing Capacity is also illustrated below:



Figure 22: AMC and UMC determination

It's important to note that in case Missing Capacity was determined during a moment that was highlighted by the Capacity Provider as Scheduled Maintenance as per section 3.2 is fully considered as Unannounced Missing Capacity. Indeed, in case of Scheduled Maintenance any Announced Unavailable Capacity is already taken into account in the determination of the Obligated Capacity; using it again here for Announced Missing Capacity would effectively give a double benefit to the Capacity Provider, which is not the goal of the Scheduled Maintenance design.



## **Design Recap:**

Missing Capacity can be either Announced Missing Capacity or Unannounced Missing Capacity. Announced Missing Capacity is penalized less severely, and is based on the Capacity Provider's declarations of Unavailable Capacity.

## 6.2 The Unavailability Penalty

Using the Announced and Unannounced Missing Capacity as calculated above, Elia proceeds to calculate the Unavailability Penalty.

The penalty is calculated based on the amount of remuneration the Capacity Provider receives for the CMU in question, i.e. the contract value. When CMUs have a single contract this is straightforward, but it becomes more complicated when CMUs have multiple contracts with overlapping Transaction Periods.

To that extent, Elia calculates the Weighted Contract Value as the volume-weighted average of the individual contracts. In case of *N* contracts, this becomes

weighted contract value(CMU, t) =  $\frac{\sum_{i}^{N} Capacity \ Remuneration_{i} \cdot Contracted \ Capacity_{i}}{\sum_{i}^{N} Contracted \ Capacity_{i}}$ 

#### Design Recap:

The Unavailability Penalty is based on the Capacity Remuneration that is paid to the Capacity Provider.

In the Unavailability Penalty calculation, different importance is attached to the aforementioned Announced and Unannounced Unavailable Capacity. Moreover, Elia considers Missing Capacity more severe during the winter period compared to the summer period. In the Unavailability Penalty, this leads to the use of a correction factor *X* that covers these different possibilities and impacts the penalty depending on their considered severity:

	Winter Period 01/11/20xx – 31/03/20xx	Summer Period 01/04/20xx – 31/10/20xx
Announced Missing Capacity	0,9	0
Unannounced Missing Capacity	1,4	0,5

Figure 23: Penalty Factor X

The penalty is then calculated for every MTU individually, and is summed over MTUs T of either the AMT Moment or the duration of the Availability Test.



Unavailability Penalty =

$$\frac{1}{Q \cdot UP} \left[ \sum_{t=1}^{T} (1+X) \cdot weighted \ contract \ value(CMU,t) \cdot UMC(CMU,t) + \sum_{t=1}^{T} (1+X) \right]$$

 $\cdot$  weighted contract value(CMU, t)  $\cdot$  AMC(CMU, t)

In this formula the value of X varies in function of the Missing Capacity with which it is multiplied.

UP is a fixed value. It represents the number of AMT Moments that Elia intends to verify and is equal to 15. Note that this is but an order of magnitude; the actual amount of verified AMT Moments can vary, but the value of this parameter remains the same. T is the set of MTUs of the AMT Moment or Availability Test, respectively. The formula sums over all these MTUs and takes into account the Missing Capacity of each MTU individually. Q on the other hand represents the cardinality of this set T, i.e. the total amount of MTUs part of the AMT Moment or Availability Test, depending on the case.

#### **Design Recap:**

The Unavailability Penalty is higher when involves Unannounced Missing Capacity and when it took place during the Winter period.

#### 6.2.1 Penalty cap

Elia foresees a penalty cap so that Capacity Providers will not receive unlimited penalties. This cap guarantees that participation in the CRM does not result in a financial loss for the Capacity Provider.

Elia applies both a yearly and a monthly cap. The yearly cap is equal to the total remuneration that is received for Primary Market Transactions over the Delivery Period in question. The monthly cap is equal to twenty percent of that same yearly cap.

#### **Design Recap:**

Both yearly and monthly penalty caps exist to prevent excessive penalizing of CMUs.

## 6.3 Notification and escalation

#### 6.3.1 Monthly reporting

For every month M during which the Capacity Provider has a contract, Elia sends a monthly activity report on the 15th of month M + 2. The timing of this report is illustrated below:






Figure 24: timing of notification

- AMT Moments and Availability Tests occur during month *M*.
- Metering data needs to be validated before use, which can take until the end of month M + 1.
- On the 15<sup>th</sup> om month M + 2 Elia sends the monthly activity report.

The monthly activity report contains all information regarding the AMT Moments and Availability Tests that took place, including, among other things, the resulting Obligated Capacity, Available Capacity and Missing Capacity.

#### **Design Recap:**

The Capacity Provider receives a report for every month where it has a contract, detailing its performance in the Availability Monitoring and Testing.

#### 6.3.2 Downwards revision of remuneration

In case of repeated occasions of Missing Capacity Elia revises the monthly Capacity Remuneration. This is only applied when:

- on three different occasions Missing Capacity was observed
- each of these Missing Capacities constituted more than twenty percent of the Obligated Capacity during the MTU in question.

The reduction of the monthly revision is notified to the Capacity Provider via the aforementioned monthly activity report and is based on the maximum ratio of Missing Capacity compared to the Obligated Capacity over the three occasions that triggered the revision.

The original remuneration is automatically restored when after the notification, the CMU successfully meets its Obligated Capacity on three consecutive occasions, be they AMT Moments or Availability Tests. To that extent, the Capacity Provider can request Elia to organize an Availability Test on purpose to meet this criterion.

When the Capacity Provider fails to reinstate the original remuneration for two consecutive Delivery Periods, the revision is permanent. In case this revision involved a reduction to zero MW, the Contract is subsequently terminated.



## Design Recap:

The monthly Capacity Remuneration can be reduced in case of multiple occasions of Missing Capacity. The original remuneration can be reinstated when the CMU reports sufficient Available Capacity again.



# 7 Annexes

This section includes details concerning the corrections that are applied for participation in frequency-related Ancillary Services and Redispatching Services, as well as the methodology of the baseline. Both of these elements are used in the determination of the Available Capacity in the framework of both the Availability Monitoring and the Availability Testing.

# 7.1 Corrections for Ancillary Services and Redispatching Services

In case a CMU participates in Ancillary Services and/or Redispatching Services their behavior might not necessarily correspond exactly to what Elia expects based on the market price signals. In this case, Elia applies certain corrections to take these effects into account.

Under Frequency-Related Ancillary Services, Elia understands the following three products:

- Frequency Containment Reserve (FCR)
- Automatic Frequency Restoration Reserve (aFRR)
- Manual Frequency Restoration Reserve (mFRR)

These corrections are taken into account for the Proven Availability and/or Available Capacity in both the Availability Monitoring and Availability Testing process.

A practical problem for the determination of these corrections is that the Delivery Points that constitute a CMU are not necessarily the same as the Delivery Points that are participating in the Ancillary Services bid. This is also illustrated on the following figure:

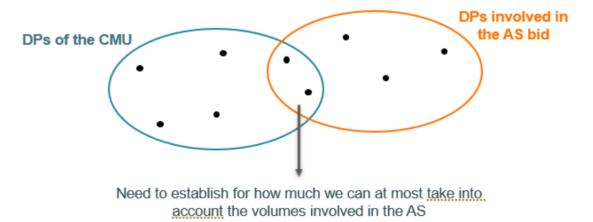


Figure 25: Delivery Points in the CRM and AS

Elia as such needs to establish the maximum volume that can be taken into account. This is calculated as the minimum of:



- The maximum volume of the accepted AS energy bids; and
- The maximum volume the Delivery Point is allowed to delivery in AS based on the AS contractual framework; and
- The NRP of the Delivery Point.

## 7.1.1 Corrections for Proven Availability, initial Active Volume and initial Available Capacity

These corrections are applicable for:

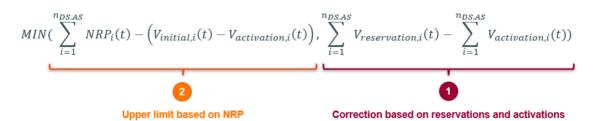
- The Proven Availability calculated for Daily Schedule CMUs in the framework of the Availability Monitoring, as per section 4.3.1; and
- The initial Active Volume calculated for Non-daily Schedule CMUs in the framework of the Availability Monitoring as per section 4.3.2; and
- The initial Available Capacity calculated in the framework of the Availability Testing as per section 5.3.

Elia calculates two parameters,  $V_{correction,AS}$  and  $V_{correction,RD}$  for ancillary services and redispatching services, respectively.

The correction for ancillary services  $V_{correction,AS}$  is calculated via the following formula:

$$MIN(\sum_{i=1}^{n_{DP,AS}} NRP_i(t) - (V_{initial,i}(t) - V_{activation,i}(t)), \sum_{i=1}^{n_{DP,AS}} V_{reservation,i}(t) - \sum_{i=1}^{n_{DP,AS}} V_{activation,i}(t))$$

This formula can be broken down into two components.



The actual correction is determined based on the volumes involved in AS reservations and reservations. The Proven Availability, initial Active Volume or initial Available Capacity is increased by the amount of capacity that were contracted in reservations. These volumes are logically not observed in the market seeing as they were deliberately kept at hand by the Capacity Provider, and Elia assumes that if that had not been the case they would have activated. In contrast, when these reserved volumes were also activated upon instruction of Elia, this results in a reduction of the correction, seeing as they are then already observed in the original measurements.

The total correction cannot exceed the margin remaining on these Delivery Points. Hypothetically, when only taking into account the first element the result could be an Available Capacity exceeding the NRP, which can never be the case. To mitigate this, the minimum is taken with this second component.



Secondly, the correction for redispatching services  $V_{correction,RD}$  is calculated as follows:

$$\sum_{i=1}^{n_{DP}} V_{down,RD,i}(t) - \sum_{i=1}^{n_{DP}} V_{up,RD,i}(t)$$

The correction as such takes into account any downwards redispatching that took place at the signal of Elia, seeing as this volume was originally in the market and had responded to the price signal. In contrast, the correction is reduced for upwards redispatching, seeing as these volumes originally did not react to a price signal. Note that these volumes for upwards for upwards redispatching are still included in the correction of Passive Volume, see below.

## 7.1.2 Corrections for initial Passive Volume

These corrections are applicable for the determination of the initial Passive Volume as per section 4.3.2.3.

Elia calculates two parameters,  $V_{correction,AS}$  and  $V_{correction,RD}$  for ancillary services and redispatching services, respectively.

The correction for ancillary services  $V_{correction,AS}$  is calculated via the following formula:

$$\sum_{i=1}^{n_{DP,AS}} V_{activation,AS,i}(t)$$

The initial Passive Volume is as such increased by the amount of capacity that reacted to an activation request by Elia. This volume was originally deducted from the initial Active Volume, seeing as it strictly speaking did not react to a market price signal.

Secondly, the correction for redispatching services  $V_{correction,RD}$  is calculated as follows:

$$\sum_{i=1}^{n_{DP}} V_{up,RD,i}(t) - \sum_{i=1}^{n_{DP}} V_{down,RD,i}(t)$$

The underlying for this correction is similar to the one explained in section 7.1.1: the initial Passive Volume is increased by the upwards redispatching volume since this capacity originally did not react to a price signal. In contrast, it is reduced to take into account downwards redispatching.



# 7.2 Baselining Methodology

Non-daily Schedule CMUs include units that contribute to adequacy by the potential reduction of offtake. Whereas injection can be assessed through Measured Power, correctly assessing the reduction of offtake is less straightforward. In order to assess the amount of reduction that is realized during a certain MTU, Elia calculates the consumption that would have taken place in case of the absence of an activation, this consumption is called the baseline. This baseline is then compared to the measured consumption to determine the volume that was activated.

The baseline currently implemented in the CRM design is a High X of Y baseline, which is a type of baseline based on historical measurements. In the High X of Y baseline implemented in the CRM for a certain MTU, the first step is determining a set of reference days. Secondly, based on the consumption during the reference days, a baseline value is determined. Lastly, Capacity Providers also have the option to apply a baseline adjustment in case certain events had a significant impact on their consumption profile that results in a non-representative baseline.

## 7.2.1 Selection of the reference days

In order to determine the baseline for a certain MTU during a day D, Elia first determines a set of Y days that are representative for day D. This set of reference days consists of the last Y days preceding day D that are of the same category as day D, with the exception of certain days that are excluded.

Elia distinguishes three different categories of days:

- 1. Working days
- 2. Weekend days and Belgian bank holidays (or holidays of the country of the Foreign Capacity)
- 3. Monday or first Working Day following a holiday (only after explicit request of the capacity provider)

By default, Elia will categorize the days based on the first two categories (workdays and weekend days/bank holidays). In case the capacity provider explicitly requests it to Elia, the third category of "Mondays" is also applied. In the absence of such a request, Mondays and the first Working Day following a holiday are categorized as Working days. Depending on the category of day *D* during which the baseline is going to be calculated, a different number of Y reference days are selected to calculate the baseline:

Category of day D	Number of <i>Y</i> reference days
Working days	5
Weekend days / Belgian bank holidays	3
Mondays / first day following a holiday	3



As mentioned above, the Y references days are defined as the last Y days preceding day D that are of the same category as day D. However, when looking back to find these days, certain days are skipped, either by default or upon the request of the capacity provider.

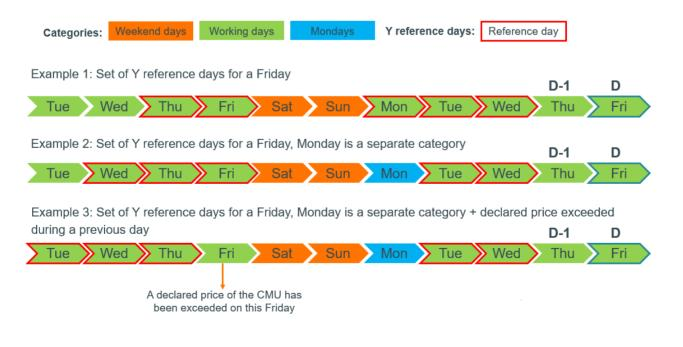
The following days are not considered (and thus "skipped") by default during the determination of the reference days:

- 1. The day before day *D*
- 2. Days during which the delivery point was activated upon request of Elia in any of the ancillary services (aFRR, mFRR, FCR & redispatching)
- 3. Days during which an availability test took place
- 4. Days during which any of the CMU's declared prices were exceeded

In addition to the days excluded by default, the capacity provider can request to exclude additional days from the selection of the reference days, provided that this request is submitted at the latest 10 working days after the day for which the exclusion request is made. Any request should be related to one of the following reasons:

- 1. The Capacity Provider duly notified ELIA of Unavailable Capacity occurring on the day they wish to exclude
- 2. Holidays, strike days or a closing period that differ from the past and that have an impact on the injection/offtake profile of the Delivery Point
- 3. One of the CMU's (Partial) Declared Prices (according to section 9.4.2) was surpassed

The figure below shows some examples of the selection of the set of reference days for a certain day:





## 7.2.2 Calculation of the baseline

After the set of *Y* references days has been selected for a day *D*, the baseline for the MTUs on day *D* can be calculated. First, Elia will select *X* days from the *Y* reference days. Only the metering data on these days will be used to calculate the baseline. Depending on the category of day *D*, the number of *X* days will be different, as summarized in the table below:

Category of day D	Number of <i>X</i> days selected from <i>Y</i> reference days	
Working days	4	
Weekend days / Belgian bank holidays	2	
Mondays / first day following a holiday	2	

The *X* days correspond to the days (out of the *Y* representative days, determined as described above) for which the average net offtake of active power during the period corresponding to the period covered by the AMT Moment on day D is the highest. An example is given below:

Baseline calculated for Friday 14/03/20XX (category: workday)				
Y Reference days	ent on 14/03: 16:30 – 17:15 (3 consecutive Average net offtake during 16:30 – 17:15	Selected in X		
Wednesday 12/04	on each reference day [MW] 12,53	days? Yes		
Tuesday 11/04	11,23	No (lowest value)		
Monday 10/04	14,80	Yes		
Friday 07/04	14,21	Yes		
Thursday 06/04	13,95	Yes		

Lastly, once the *X* days are known, the baseline for any MTU during day *D* is calculated as the average of the net offtake during the identical MTUs on the *X* days. For example, to calculate the baseline for the MTU from 17:00-17:15, the average is taken of the net offtake values between 17:00 and 17:15 on the *X* days. Again, an example of this calculation is shown below:



Baseline calculation for Friday 14/03/20XX (category: workday)				
Baseline calculated for 14/03: 16:30 – 16:45				
<i>Y</i> Reference days	Average net offtake during 16:30 – 16:45 on each reference day [MW]	Selected in <i>X</i> days?		
Wednesday 12/04	12,98	Yes		
Tuesday 11/04	-	No (lowest value)		
Monday 10/04	14,05	Yes		
Friday 07/04	13,75	Yes		
Thursday 06/04	14,44	Yes		
Average of consumption during equivalent MTUs on the <i>X</i> days = <i>P</i> <sub>baseline</sub>	13,81	-		





