

Contract for Voltage & Reactive Power Control Service

"VSP Contract"



Contract Reference [ContractReference]

between

[Company], a company established under [Country] law with registered offices at [Address], company registration number [Number] and validly represented by [Name1] and [Name2], in their respective capacity of [Role1] and [Role2];

hereinafter referred to as the "[ServiceProvider]",

and

ELIA Transmission Belgium N.V./S.A., a company established under Belgian law with registered offices at Keizerslaan 20, B-1000 Brussels, registered at the Crossroad Bank for Enterprises under number 0476.388.378 and represented by **[Name1]** and **[Name2]**, in their respective capacities of **[Role1]** and **[Role2]**;

hereinafter referred to as "Elia",

Elia and the **[ServiceProvider]** may also hereinafter be referred to individually as "the Party" and collectively as "the Parties".



Whereas:

- Elia is responsible for the operation of the Belgian transmission system over which it has an ownership right or, at least, a right of use (hereinafter referred to as the "Elia Grid");
- Elia has been appointed as Transmission System Operator (hereinafter referred to as the "TSO"), in accordance with the Belgian law of 29 April 1999 concerning the organisation of the electricity market (hereinafter referred to as the "Electricity Act") and supervises the safety, reliability and efficiency of the Elia Grid;
- Elia must therefore safeguard operational security, frequency quality and the efficient use of the interconnected system and resource in accordance with the Commission Regulation (EU) 2017/1485 of 2 August 2017 establishing a guideline on electricity transmission system operation (hereinafter referred to as "SOGL");
- [VSP] has expressed its willingness to become a Voltage Service Provider ("VSP") according to the terms and conditions of this Contract for the Voltage and Reactive Power Control Service;
- The Parties understand that this Contract is not a contract granting access to the Elia Grid;
- The Service is procured as part of the Grid User's obligation and/or voluntarily, according to article 234 of the Federal Grid Code and to article 12 *quinquies* of the Electricity Act;
- The General and Specific Conditions as detailed hereafter shall govern the Contract, as well as the rights and obligations of the Parties relating to the Voltage and Reactive Power Control Service, without prejudice to the applicable provisions of the Federal Grid Code or, where appropriate, without prejudice to compliance with the relative Sensitivity Coefficient set in Annex 1 in accordance with the criteria defined to that end in the Connection Contract for the Technical Unit concluded with Elia;
- This Contract falls under the Terms and Conditions for Voltage and Reactive Power Control Services.

the following points have been agreed:



Contents

Part I - Ger	neral Conditions	6
Part II - Sp	ecific Conditions	7
Title 1: DEI	FINITIONS	8
Art. II.1	Definitions	8
Title 2: CO	NDITIONS FOR PARTICIPATION TO THE SERVICE	13
Art. II.2	Conditions for VSP	13
Art. II.3	Conditions for Technical Units	14
Title 3: AC	FIVATION	19
Art. II.4	Activation of Automatic Control Service Type	19
Art. II.5	Activation of Manual Control Service Type	19
Art. II.6	Exchange of information	21
Title 4: AC	FIVATION CONTROL	23
Art. II.7	Activation control	23
Title 5: REI	MUNERATION AND PENALTIES	24
Art. II.8	Remuneration	24
Art. II.9	Penalties	24
Title 6: INV	OICING	25
Art. II.10	Invoicing and Payment	25
Part III - Ar	nexes	27
Annex 1. Li	st of controlling and/or non-controlling Technical Units	0
Annex 2. C	alculation of remuneration of the Service	0
Annex 3. D	elivery control of the Automatic Control Service Type	8
Annex 4. D	elivery control of the Manual Control Service Type	11
Annex 5. E	xample of calculation of relative sensitivity coefficient of Technical Units (alphaeo)	13
Annex 6. P	enalty for non-delivery of the Automatic Control Service Type	15
Annex 7. P	enalty for non-delivery of the Manual Control Service Type	16
Annex 8. C	ommunication of a Setpoint by Elia for Manual Control Service	18
Annex 9. A	ppropriation structure	21
Annex 10	Contact persons	22



Annex 11. Elia Grid User Declaration	23
Annex 12. Remuneration for Activation	2
Annex 13. Prequalification Procedure	(



PART I - GENERAL CONDITIONS

[The General Conditions are part of a separate public consultation available on the Elia website]



PART II - SPECIFIC CONDITIONS

[ContractType] 20222023-01-01

7/61 V1/2020V2/20 23

[ContractReference] [ServiceProvider]

Signature Elia:



TITLE 1: DEFINITIONS

DEFINITIONS ART. II.1

Except where there is further specification aimed at application for the purposes of the present Contract, and without ignoring the stipulations of public order, the concepts defined in the Electricity Act, the electricity decrees and/or ordinances in relation to the organization of the electricity market and/or the various applicable Grid Codes and EU network codes and guidelines, as amended from time to time, are also included for the purposes of the Contract in the sense of these statutory or regulatory definitions.

In addition, the following definitions apply for the purposes of the Contract:

Access Point

For the purpose of this contract:

- As defined in art. 2 §1 29° of the Federal Grid Code for an access to the transmission grid of Elia;
- For an access to the Elia Grid other than transmission grid: a point, defined by physical location and voltage level, at which access to the Elia Grid other than transmission grid is granted, with a goal to injecting or taking off power, from an electricity generation unit, a consumption facility, a nonsynchronous storage facility, connected to this grid;

Access Contract

As defined in art. 2 § 1 8° of the Federal Grid Code for an access to the transmission grid of Elia; for an access to the Elia Grid other than transmission grid, this means the contract between Elia and a Elia Grid User or a third party appointed by this Elia Grid User for the access of the installations of the Elia Grid User to the Elia Grid;

Access Contract Holder

The party requesting access to the Elia Grid who concludes the Access Contract with Elia;

or "ACH" Active Energy

As defined in art. 2 §1 14° of the Federal Grid Code;

Active Power

As defined in art. 2 (20) of the EU Commission Regulation (EU) 2016/631 of 14 April 2016 establishing a network code on

requirements for grid connection of generators;

Automatic Control Service Type

Control of the Grid Voltage and Reactive Power by means of an automated and continuous modulation of the production/absorption of Reactive Power by the VSP in function of voltage measured at

the Service Measurement Point;

Closed Distribution System

As defined in art. 2 §1 3° of the Federal Grid Code; For the purpose of this Contract, CDS refers to CDS connected to the Elia Grid;

or "CDS"

[ContractType] 20222023-01-01

8/61 V1/2020V2/20 23

[ContractReference] [ServiceProvider]

Signature Elia:

CDS Operator

A natural or legal person appointed by the relevant authority as the

or "CDSO"

operator of the CDS;

CDS User

As defined in Art. 2 §1 58° of the Federal Grid Code;

Communication Test

A test in which Elia certifies the VSP's ability to exchange information that is necessary to execute the contract as per Annex

8;

Compensator Mode

The operation mode during which a Technical Unit provides the Automatic and/or Manual Control Service Type, while offtaking more Active Power than its Minimum Active Power Threshold in Compensator Mode and less Active Power than its Maximum

Active Power Threshold in Compensator Mode;

Connection Contract

The contract concluded between a Elia Grid User and Elia, as

defined in art. 2 §1 9° of the Federal Grid Code;

Controlling Technical Unit

A Technical Unit that can participate in both the Automatic Control Service Type and the Manual Control Service Type as per art. 62

of the Federal Grid Code;

Day

Period of 24 hours starting at 00:00 CET morning until 24:00 CET;

Elia Grid

The electricity grid at which Elia holds the property right or at least a right of using and operating it, and for which Elia has been

designated as system operator;

Elia Grid User

A Grid User connected to the Elia Grid;

Grid User

As defined in art. 2 §1 57° of the Federal Grid Code;

Elia Grid User Declaration

The official declaration of the Elia Grid User provided to Elia containing proof of designation of a VSP by the Elia Grid User, as

per letter template advised in Annex 11;

Federal Grid Code

The provisions of the Royal Decree of 22 April 2019, as amended from time to time, establishing a federal technical regulation for the

management of and access to the transmission grid;

Grid Voltage

The voltage at the Service Measurement Point;

or "GV"

Injection Mode

The operation mode during which a Technical Unit provides the Automatic and/or Manual Control Service Type, while injecting

more Active Power than its Minimum Active Power Threshold in

[ContractType] 20222023-01-01



	Injection or while offtaking more Active Power than its Minimum Active Power Threshold in Offtake);
Interconnection Point	As defined in art 2§1 32° of the Federal Grid Code;
Manual Control Service Type	Control of the Grid Voltage and Reactive Power by means of a step- wise modulation of the production/absorption of Reactive Power by the VSP following an explicit signal by Elia;
Minimum Active Power Threshold in Injection	Injected Active Power beyond which a Technical Unit starts delivering the Service in Injection Mode;
Minimum Active Power Threshold in Offtake	Offtaken Active Power beyond which a Technical Unit starts delivering the Service in Injection Mode;
Minimum Active Power Threshold in Compensator Mode	Offtaken Active Power beyond which a Technical Unit starts delivering the Service in Compensator Mode;
Maximum Active Power Threshold in Compensator Mode	Maximum offtaken Active Power beyond which a Technical Unit stops delivering the Service in Compensator Mode;
Technical Pmax or "Pmax_techPtech_max"	A data that indicates the installed capacity (in MW) of a Technical Unit in line with articles 45 and 48 of the SOGL, as mentioned in the OPA Contract;— or as agreed by Elia and the VSP in case the Technical Unit is not included in a OPA Contract with Elia;
Month	Period starting at 00:00 the 1st of the month until 24:00 the last day of the month;
Non-controlling Technical Unit	A Technical Unit that can participate only in the Manual Control Service Type, not falling under criteria for Controlling Technical Units as per art. 62 of the Federal Grid Code;
Open Qualification Procedure	A qualification procedure in accordance with public procurement rules in which candidates for provision of the Service are screened based on criteria set by ELIA in a publication on ted-europe.eu ; ;
Power Measured or "Pmeasured"	The net quarter-hourly Active Power, i.e. the difference between gross offtake and gross injection, measured on a quarter-hourly basis at a Service Measurement Point. Net offtake from the Elia Grid is considered as a positive value, net injection into the Elia Grid is considered as a negative value;
Power Park Module	As defined in Art. 2(17) of the RfG
Or PPM	
Public Distribution Grid	As defined in art.2, §1 49° of the Federal Grid Code;

[ContractType] 20222023-01-01 Signature Elia:

10/61 [ContractReference] \(\frac{\frac{\psi_1}{2020}\psi_2}{23}\) [ServiceProvider]



Specific Conditions

Public Distribution Grid User A Grid User connected to a Public Distribution Grid;

"DSO"

Or "Qreq"

Distribution System Operator or As defined in art. 2, 11° of the Electricity Law;

Reactive Energy As defined in art. 2 §1 15° of the Federal Grid Code

Reactive Power As defined in art. 2 (28) of the EU Commission Regulation (EU)

2016/631 of 14 April 2016 establishing a network code on

or "Q" requirements for grid connection of generators;

Reactive Power Requested The Reactive Power requested (in MVAr) for the activation of the

Automatic Control Service Type and/or the Manual Control Service

Type;

RfG The Commission Regulation (EU) 2016/631 of 14 April 2016

establishing a network code on requirements for grid connection of

Sensitivity Coefficient (qeq) As defined in Art. 67 of the Federal Grid Code

The control variable of a certain Technical Unit at a certain moment, Setpoint

defining the relation between voltage and regulation of Reactive Power, expressed in MVAr. The Setpoint, as ordered by Elia according to modalities in Annex 8 describes the requested stepwise regulation of the Technical Unit's production or absorption of Reactive Power as per the Automatic and Manual Control

Service Types;

Service Type Manual Control or Automatic Control services, who together form

the Voltage and Reactive Power Control Service;

Service Measurement Point A point within an electric grid taken as a reference for measuring

the delivery of the Service as per Art.II.3.4 a);

Synchronous Power Generating

Module

As defined in Art. 2(9) of the RfG;

Or SPGM

Storage Power Module As defined in Art. 2(27) of the Federal Grid Code

Or SPM

Prequalification Test A test performed prior to Service provision according to the

modalities in Art.II.3.3;



Technical Control Band

Compensator Mode

The Reactive Power that can be produced or absorbed at Elia's request, within the technically possible operating limits as described in Annex 1, for a Technical Unit operating in

Compensator Mode;

Technical Control Band in Injection

Mode

The Reactive Power that can be produced or absorbed at Elia's request, within the technically possible operating limits as described in Annex 1, for a Technical Unit operating in Injection

Technical Unit A facility connected to the Elia Grid, to a Public Distribution Grid or

to a CDS able to provide Reactive Power and Voltage Control

Services to Elia through a VSP;

Agent

Contract for the Outage Planning The contract between Elia and the Outage Planning Agent in

accordance with article 244 of the Federal Grid Code.

or "OPA Contract"

Contract for the Scheduling Agent

or "SA Contract"

The contract between Elia and the Scheduling Agent in

accordance with article 249 of the Federal Grid Code.

Voltage and Reactive Power

Control Service or "Service"

The Service constituted by the Manual Control and/or the

Automatic Control Service Types;

Voltage Service Provider or "VSP"

Any natural person or legal entity, as defined in art. 234 of the Federal Grid Code, and with whom Elia has concluded a contract

to provide the Voltage and Reactive Power Control Service;

Week Period starting at 00:00 Monday morning until 24:00 the next

Sunday;



TITLE 2: CONDITIONS FOR PARTICIPATION TO THE SERVICE

ART, II.2 CONDITIONS FOR VSP

II.2.1 <u>Designation procedure of the VSP by the Elia Grid User</u>

In accordance with art. 234, 5^{th} al., of the Federal Grid Code, the VSP is the Elia Grid User of Technical Units providing the Service or a third party appointed by the Elia Grid User as VSP. In case of the designation by the Elia Grid User of a third party, the VSP must provide Elia with a copy of the Elia Grid User Declaration as figuring in Annex 11 signed by the Elia Grid User and the VSP.

- II.2.2 Should the VSP for a certain Technical Unit change, the new party assuming his role also assumes the obligations deriving from this Contract.
- II.2.3 When one or more of the Technical Units listed in Annex 1 is/are transferred to another VSP the VSP shall collaborate with the Elia Grid User(s) of the Technical Unit(s) to ensure correct transfer of the Technical Unit to the new VSP by providing all necessary information.
- II.2.4 In application of art. 234, 4th al., of the Federal Grid Code, when the Service is delivered at an Access Point of a CDS, the relevant CDSO has the exclusive right to deliver the Service to Elia by undertaking the role of a VSP, or by appointing a VSP. If the CDSO provides the Service with Technical Units from a CDS User, Elia requires a proof of an agreement signed by both parties before the VSP starts delivering the Service.
- II.2.5 In application of art. 234, 4th al., of the Federal Grid Code, when the Service is delivered at an Interconnection Point, the relevant DSO has the exclusive right to deliver the Service to Elia by undertaking the role of a VSP, or by appointing a VSP. If the DSO provides the Service with Technical Units from a Public Distribution Grid User, Elia requires a proof of an agreement signed by both parties before the VSP starts delivering the Service.

II.2.6 Open qualification Procedure

Prior to submitting an offer to provide the Service, the VSP has satisfied the following conditions:

- 1) Provision of a declaration (referred to as "sworn statement") in which the VSP declares the fulfilment of the obligations related to payment of social security contributions in accordance with the legal provisions, fulfilment of the obligations related to payment of taxes in accordance with the legal provisions, and situation of non-bankruptcy.
- 2) Proof of a sound financial and economical situation of the VSP.

The VSP has applied by submitting a completed application form and the required documents, for the applicable Service to Elia. The application form and the template for the sworn statement can be downloaded on Elia's website or requested by e-mail to contracting_as@elia.be, with the contractual responsible as designated in Annex 10 in copy.

The VSP shall comply with the conditions set forth in the Open Qualification Procedure.

If it is confirmed that the VSP no longer complies with above conditions Elia will notify the VSP via a registered letter. If after 15 working days after reception of notification the VSP remains uncompliant to these conditions, the participation of the VSP in the Service and the remuneration will be suspended until compliance with these conditions has been fully restored.

[ContractType] 20222023-01-01

13/61 V1/2020V2/20 [ContractReference] [ServiceProvider]



ART. II.3 CONDITIONS FOR TECHNICAL UNITS

- II.3.1 The VSP operates Technical Units that are able to produce and/or absorb the Reactive Power to and from the Elia Grid or has concluded an agreement with one or more Elia Grid User(s) or CDS User(s) that operate(s) Technical Units that are able to produce and/or absorb the Reactive Power to and from the Elia Grid.
- II.3.2 The Technical Units used by the VSP to provide the Service are listed in Annex 1 (including the necessary technical and measurement information). The list of these Technical Units may change at any time subject to agreement by and between the Parties throughout the term of the Service delivery period.
- II.3.3 The Technical Unit may participate in the Service under the following conditions:

Technical requirements

a) The Technical Units shall meet the requirements of the articles of the Federal Grid Code and of the requirements of general application in accordance with article 7(4) of the RfG related to the Service as defined in the table below and, for the automatic service, comply with the relative Sensitivity Coefficient α_{eq} . The Sensitivity Coefficient is determined by Elia following discussions between Elia and the VSP as described in Annex 13 and in coherence with the criteria defined to that end in the Connection Contract (in which the technical characteristics of the Technical Unit are described). This coefficient is set in Annex 1.

Technical Unit	Articles from the Federal Grid Code	Articles from the requirements of general application in accordance with article 7(4) of the RfG ¹
New Type B,C,D SPGM	Art. 89 and 234	Art. 4.3.1/5.5.1
New Type B,C,D PPM	Art. 93 and 234	Art. 4.4.2/5.6.2
New Type B, C, D SPM	Art. 99 and 234	
New HVDC interconnector	Art. 104 and 234	
New generators connected on a HVDC link	Art. 106 and 234	n.a.²
New HVDC conversion stations at isolated extremity	Art. 107 and 234	
New offshore PPM with onshore connection points	Art. 118, 119 and 234	

² This table may be subject to evolutions of the legislation framework such as the adaptation of the regional grid codes

[ContractType] 20222023-01-01

14/61

[ContractReference] [ServiceProvider]

Signature Elia:

V1/2020V2/20 [S 23



New offshore PPM with offshore connection points	Art. 130, 131 and 234
Existing SPGM and PPM type C,D	Art. 62 to 68 and 234
Existing SPGM and PPM type B	Art. 62 to 68 and 234
Other Technical Units without obligation to provide the Service (such as Demand facilities directly connected to the Elia Grid, Technical Units connected to CDS/Public Distribution Grid, existing HVDC interconnector)	Art. 234

Figure 1: Relevant articles concerning the requirements in terms of voltage and Reactive Power control capabilities applicable to different types of Technical Units

Elia is entitled to evaluate, at any time during the Service delivery period, whether the Technical Units comply with the conditions mentioned in Art. II.3.3 a). For the avoidance of doubt, this does not entail any right for Elia to physically access the Technical Unit(s) without prejudice to any other regulation, i.e. the Federal Grid Code, regarding access to the Elia Grid User's connection installations. If Elia establishes that (a) Technical Unit(s) fail(s) to comply with these conditions, the participation in the Service of the concerned Technical Unit(s) and the corresponding remuneration as set in Art. II.8.3 will be suspended until compliance has been fully restored.

Communication Test

- Before the beginning of Service delivery with a Technical Unit, the VSP of this Technical Unit must perform a Communication Test to verify the correct exchange of messages as per Art. II.5.4 and II.5.5. The Service may not be delivered before succesful completion of such a test.
- The VSP undertakes to maintain communication means and processes operational at all times. If Elia notices that communication means and processes do not meet the requirements anymore, it may request performance of a new Communication Test, within a reasonable timeframe, until which Service delivery (and payment thereof) remains suspended. If Elia establishes that the VSP fails to comply with the Communication Test, the participation in the Service of the concerned Technical Unit(s) and the corresponding remuneration as set in Art. II.8.3 will be suspended until a succesful new Communication Test has been completed.

Prequalification Test

- Before the beginning of Service delivery, Elia shall request a Prequalification Test to verify the characteristics of the Service delivery by each Technical Unit.
- This test will at least involve an activation of the Service in which the VSP must provide the Service under conditions foreseen in the present Contract. Exact test modalities are described in Annex 13



- g) The Prequalification Test will confirm the Reactive Power Technical Control Band made available, measurement modalities together with the modalities for calculation of Q_{req} (as per Annex 2)
- h) The Prequalification Test will not be considered as an activation of the Service.
- Elia reserves the right to abort the Prequalification Test at any moment if it jeopardizes the security of the Elia Grid.

Compliance

- j) In case of non-compliance with one or more of the obligations in Article II.3.3 a) to i), the VSP shall take all necessary actions to become compliant again as soon as possible.
- II.3.4 All Technical Units participating in the Service must be identified by a Service Measurement Point:
 - a) A Service Measurement Point may correspond to:
 - for Technical Units connected to the Elia Grid or a CDS: the Access Point to the Elia Grid. In exceptionnal circumstances following proposal by Elia and agreement of the VSP during the prequalification procedure as specified in Annex 13, the Service Measurement Point may be a point downstream from this Access Point and associated to measurement and metering devices;
 - for Technical Units located in a Public Distribution grid: the Interconnection Point (at the high-voltage side of the Interconnection Point transformer);

These Service Measurement Points will be used as a reference for remuneration, delivery control and the provision of the Service by Technical Units according to modalities described in the present Contract.

- b) Cumulated measures for several Technical Units at a certain Service Measurement Point may be considered under the following conditions:
 - all Technical Units behind the Service Measurement Point are represented by the same VSP;
 - a cumulated regulation effect is demonstrable and measurable at the Service Measurement Point;
 - the VSP must demonstrate that provision of the Service at the Service Measurement Point is not influenced in an unpredictable way by other Technical Units or local grid elements downstream from the Service Measurement Point;
 - All Technical Units that are PGM's or PPM's are equipped with real-time Active Power measurements

When all above conditions are fulfilled, the cumulated Q_{req} of these Technical Units may be used to remunerate and control Service delivery as provided in Art. II.7, Art. II.8, and Art. II.9 and after agreement with Elia (following the analysis foreseen in Annex 13).



- II.3.5 A Technical Unit supplying the Service cannot be a part of a strategic reserve contract.
- II.3.6 Elia reserves the right to disqualify a Technical Unit if its participation in the Service jeopardizes the Elia Grid security after justification.
- II.3.7 Technical Units are related to Access Point(s) included in valid Access Contract(s) .
- II.3.8 Update of Annex 1:

The agreed list of Technical Units based on the template in Annex 1 should at all times be kept up to date by the VSP.

The agreed list of Technical Units may be modified by the VSP by submitting an updated list based on the template in Annex 1 via e-mail to the contractual responsible of Elia as mentioned in Annex 10 under the following conditions:

- At the moment of the notification, the Technical Units must be in respect with the applicable conditions set in Art. II.3.3 and Art. II.3.4
- The updated list of Technical Units becomes effective at the beginning of the next Month following the notification of acceptance by Elia.
- II.3.9 Each Technical Unit must provide Elia a Technical Control Band with a minimum volume of 1 MVAr for production or absorption of Reactive Power.
- II.3.10 For each Technical Unit participating to the Service in both Injection and Compensator Modes, the Technical Control Band in Injection Mode must be equal to the Technical Control Band in Compensator Mode.
- II.3.11 If the VSP is not designated as Access Contract Holder for the Access Point related to the concerned Technical Unit, the VSP shall hold a bilateral agreement with the Access Contract Holder, acknowledging and accepting the specific modalities of Service delivery that may interfere with the application of the access tariffs³, and in particular, the correction applied to the offtake or injection of additional reactive energy as per section 2.2 of the access tariffs and the power put at disposal as per section 1.3 of the access tariffs. As part of this agreement the Access Contract Holder and VSP agree to settle any financial and data flows resulting from provision of the Service between them, without informing Elia and without Elia's arbitration. The VSP shall provide evidence of this agreement to Elia. If the VSP does not provide such an evidence, the participation in the Service of the concerned Technical Unit cannot start and the Technical Unit cannot be included in Annex 1.

II.3.12 Controlling Technical Units

- a) The Controlling Technical Units participate in Automatic Control Service Type and in Manual Control Service Type, in particular under the conditions of articles 62 to 68 of the Federal Grid Code and in accordance with the provisions in the present Article.
- b) For these Technical Units, Reactive Power is produced or absorbed:
 - automatically, during slow (minute) or sudden (second) variations in the Grid Voltage; and
 - as the case may be, by changing the Setpoint of the automatic voltage regulator at Elia's request.

Field Code Changed

[ContractType] 20222023-01-01

17/61 V1/2020V2/20 23 [ContractReference] [ServiceProvider]

³ "Tarifs pour l'accès au réseau 2020 – 2023" that can be consulted on the Elia website: https://www.elia.be/fr/clients/facturation-et-tarifs



- Each Controlling Technical Unit may absorb or produce Reactive Power between the technical minimum (Qtech min or Qtech-) and the technical maximum (Qtech max or Qtech+) specified in Annex 1 for a normal operating voltage at the Service Measurement Point.
- Each Controlling Technical Unit may absorb or produce Reactive Power as per Art. II.3.12 c) for each voltage at the Access Point between 0,925 and 1,05 times the normal operation voltage, except if a limit is defined after consultation by and between the parties following the voltage limitations of the generator or following the stator current of the generator.
 - Any stator current limitation at steady state shall not impede operation of the voltage control.
- Within the operating range defined in Articles II.3.12 c) and II.3.12 d), each Controlling Technical Unit shall be able to adjust its Reactive Power automatically in the event of Grid Voltage variations at the Service Measurement Point, according to a relative Sensitivity Coefficient α_{eq} that is determined by Elia following discussions between Elia and the VSP as described in Annex 13. The relative Sensitivity Coefficient of each Controlling Technical Unit is specified in Annex 1. It is the VSP's obligation to ensure that the relative Sensitivity Coefficient value corresponds at all times to reality. If necessary, the VSP may ask Elia to perform joint tests at his expense to validate the relative Sensitivity Coefficient. The VSP can update the relative Sensitivity Coefficient of each controlling Technical Unit in Annex 1 after providing a technical justification and with the agreement of Elia.

II.3.13 Non-controlling Technical Units

A Non-controlling Technical Unit participates only in Manual Control Service Type. It must be able to adapt its supply of Reactive Power between two levels agreed between Elia and the VSP. The Technical Control Band is defined in Annex 1.



TITLE 3: ACTIVATION

ART. II.4 ACTIVATION OF AUTOMATIC CONTROL SERVICE TYPE

- II.4.1 The Automatic Control Service Type is to be activated without interruption when a Controlling Technical Unit is injecting (or offtaking) Active Power above or equal to its Minimum Active Power Threshold in Injection (or in Offtake) or offtaking Active Power between its Minimum Active Power Threshold in Compensator Mode and its Maximum Active Power Threshold in Compensator Mode (as agreed in Annex 1).
- II.4.2 Controlling Technical Units deliver the Automatic Control Service Type in accordance with Art. II.3.12

ART. II.5 ACTIVATION OF MANUAL CONTROL SERVICE TYPE

- II.5.1 The Manual Control Service Type is to be available for activation without interruption when a Technical Unit is injecting (or offtaking) Active Power above or equal to its Minimum Active Power Threshold in Injection (or in Offtake) or offtaking Active Power between its Minimum Active Power Threshold in Compensator Mode and its Maximum Active Power Threshold in Compensator Mode (as agreed in Annex 1).
- II.5.2 Elia may request a Technical Unit listed in Annex 1, in real time, to adjust its Setpoint from the time it is available in accordance with the provisions of Art. II.3.12 and II.3.13 (request hereinafter referred to as 'manual activation').
- II.5.3 Elia will activate in priority Technical Units with the objective of reducing total Service costs, in consideration of the following elements:
 - the location of the Technical Unit in the grid and the voltage level at which it is connected;
 - activation prices;
 - the supply of Reactive Power from the automatic reaction of the machine or a previous Setpoint communicated by Elia;
 - Elia may also consider other technical requirements encountered at such time as for example:
 - the scheduled Active Power of the Technical Unit to identify how long a Technical Unit is still available to provide the Service after the Setpoint request
 - the Technical Control Band of the Technical Unit and the margins that left after the request of the Setpoint.



Elia shall communicate a Setpoint to the VSP for the Technical Unit(s) selected under the 11.5.4 conditions described in Article II.5.3. The Setpoint shall be communicated by a B2B request message from Elia to the VSP.

> The VSP shall electronically confirm receipt of the Setpoint in maximum 10 seconds. In case of absence of confirmation, the manual activation will be considered as failed and a remuneration reduction will apply as per Annex 7.

> The VSP shall have a maximum period of 5 minutes to attain the Setpoint of the Technical Unit(s) concerned from the time said value is sent by Elia.

- 11.5.5 Elia shall request the activation of Manual Control Service Type by sending the VSP a Setpoint with at least the following information:
 - the selected Technical Unit(s);
 - the new Setpoint to be applied, in terms of a Reactive Power value (expressed in MVAr) to be attained within the time limit defined in Art. II.5.4 for this Technical Unit.



- 11.5.6 Once the volume of Reactive Power desired by Elia is attained by the Technical Unit, the latter may no longer change its Setpoint and only the automatic regulator may change the produced or absorbed Reactive Power, until Elia sends a new Setpoint.
- Where Elia does not send a Setpoint to the VSP, the Controlling Technical Unit shall operate 11.5.7 from a reference Setpoint set by Elia and the VSP in Annex 1, corresponding to a volume of Reactive Power expressed in MVAr and measured at the Service Measurement Point. Unless agreed differently in Annex 1, this Setpoint is considered to be 0MVAr.
- 11.5.8 Once a Technical Unit has been restarted and is injecting or offtaking Active Power above its Minimum Active Power Threshold in Injection or Offtake, irrespective of the last Setpoint sent by Elia, it is agreed that the Technical Unit shall supply the Service based on the Reference Setpoint set in Annex 1.
- 11.5.9 When the Technical Unit is injecting (or offtaking) less than its Minimum Active Power Threshold in Injection (or in Offtake) (as agreed in Annex 1) and is not providing the Service in Compensator Mode Elia may request via an explicit order that the Technical Unit stops producing or absorbing Reactive Power. This is not applicable during moments where the . Technical Unit is starting up or shuting down.
- II.5.10 The procedures for exchanging a Setpoint between Elia and the VSP are described in detail in Annex 8.

EXCHANGE OF INFORMATION ART. II.6

- In any case and for all Technical Units, the VSP must notify to Elia the grid topology, II.6.1 configuration of metering equipment and the resulting modalities of delivery of Reactive Power. In this regard, he must provide Elia with all relevant requested information.
- The VSP agrees that metering data from Elia or the CDS Operator⁴, shall be used as the basis 11.6.2 for the settlement as specified in Art. II.8 and Art. II.9.
- 11.6.3 The VSP has the responsibility to be able to interpret messages received correctly and respond accordingly at all times.
- 11.6.4 The VSP has the obligation to pro-actively maintain in good functioning order the communication channels for the correct exchange of messages as per Art. II.5.4. Any failure of activation due to unavailability or dysfunction of these communication channels (without fault by Elia) will be the VSP's sole responsibility.
- 11.6.5 Elia reserves the right to request regular Communication Tests such as described in Art. II.3.3 to check whether the communication channels for the correct exchange of messages as per Art. II.5.4 are operational.

[ContractType] 20222023-01-01

21/61 V1/2020V2/20 23

[ContractReference] [ServiceProvider]

⁴ By default the Service Measurement Point is located at the Access Point or Interconnection Point meaning the Elia metering data shall be used. If the Service Measurement Point is located inside a CDS, the CDSO metering data shall be used.



Specific Conditions

II.6.6	The exchange of information for the performance of the Service will be directed to the respective contact persons of the Parties, as mentioned in Annex 10.	
II.6.7	Any restriction (forecasted or not) in the Reactive Power control capability is to be communicated via telephone and e-mail by and between the contact persons identified in Annex 10 as soon as possible.	
II.6.8	In the event of technical problems with electronic data interchange in the context of the Manual Control Service Type, the Parties shall use telephone communications as a back-up solution.	



TITLE 4: ACTIVATION CONTROL

ART, II.7 ACTIVATION CONTROL

II.7.1 <u>Automatic Control Service Type</u>

- a) Pursuant to Art. II.3.10, each Controlling Technical Unit must be able to adjust its Reactive Power production or absorption automatically in the event of Grid Voltage variation at its Service Measurement Point, in accordance with the relative Sensitivity Coefficient α_{eq} as defined in Annex 1.
- b) To ensure that the automatic regulator of a Controlling Technical Unit provides the Automatic Control Service Type correctly, Elia verifies whether the Reactive Power actually supplied by the Technical Unit corresponds to the Reactive Power that should have been supplied in response to variations of the Grid Voltage measured at that same Service Measurement Point.
- c) Elia uses quarter-hourly metering data to carry out this verification monthly for each Technical Unit for delivery in Month M-2, starting out with six samples. Each sample pertains to a 5-hour period. Elia applies the penalty described in Art.II.9.1 where necessary.
- Delivery control criteria, modalities and non-supplied volume calculation for the Automatic Control Service Type are described in Annex 3.
- In any case, Grid Voltage according to which regulation is performed is measured at the Service Measurement Point according to modalities of Art. II.6.

II.7.2 <u>Manual Control Service Type</u>

- Pursuant to Art. II.3.12 and II.3.13, each Controlling and Non-Controlling Technical Unit must be able to adjust its Reactive Power production or absorption upon request by Elia as per Art. II.5.4.
- b) To ensure that a Controlling or Non-Controlling Technical Unit provides the Manual Control Service Type correctly, Elia shall check whether the corresponding Reactive Power was supplied correctly at the Service Measurement Point by the selected Technical Unit within the timeframe mentioned in Art. II.5.4.
 - To this end, Elia shall use the 30" remote measurements (or the most precise measurements available) at the Service Measurement Point of the Reactive Power supplied (Q).
- c) Elia shall carry out this verification monthly for each Technical Unit for delivery in Month M-2 on six samples of activation requests by Elia over six different days. Elia shall apply a penalty as described in Art. II.9.1 where necessary.
- d) Elia shall select for this verification the activation requests pertaining to a minimum volume of 5% of Q_{tech} max (value defined in Annex 1) when the interval with the following activation request is superior to 5 minutes.
- Delivery control criteria and non-supplied volume calculation for the Manual Control Service Type are described in Annex 4.



TITLE 5: REMUNERATION AND PENALTIES

ART. II.8 REMUNERATION

- II.8.1 Following article 12quinquies of the Electricity Act, prices can be fixed by means of Royal Decree. In such an event, prices fixed by the Royal Decree become applicable and prevail over prices fixed according to Applicable Prices Annex 12.B.
- II.8.2 Elia starts remunerating the Service for a Technical Unit provided that the conditions set in Art. II.3 are satisfied.
- II.8.3 The remuneration for the Service, without prejudice to any penalties defined in Art.II.9.1, shall consist of the remuneration for the activation costs for each Technical Unit and will depend on the price (as agreed in Annex 12) and Q_{req} volume for both Automatic and Manual Control Service Types for each quarter-hour.
- II.8.4 The remuneration basis is the Reactive Power Requested (or Q_{req}), calculated as per Annex 2 meaning a volume of MVAr that corresponds to Elia's regulation need at the given quarter-hour.
- II.8.5 The remuneration for the Service can also consist of a compensation of the costs related to an increase of the tariff for power put at disposal for offtake (PPAD) due to the delivery of the Service, provided that such compensation was integrated in the VSP offer with a detail of the additional supported costs.

ART. II.9 PENALTIES

- II.9.1 If Elia establishes, based on activation controls for each Service Type according to Art. II.7, Annex 3 and Annex 4, that the VSP has failed for a particular quarter-hour to activate the quantity of Q_{req}, Elia applies a penalty as described in Annex 6 and/or Annex 7.
- II.9.2 The sum of the penalties under Art.II.9.1 will be subject to a monthly cap, without prejudice to any liability on the part of the VSP for the non-fulfillment of his obligations in accordance with Art. I.6 of the General Conditions. The penalty for each month may not exceed the VSP's remuneration for the Service as set in Art. II.8.3 for this month for the concerned Technical Unit or the aggregation of Technical Units as per Art. II.3.4 b).



TITLE 6: INVOICING

ART. II.10 INVOICING AND PAYMENT

- II.10.1 Via a joint validation platform or other agreed channel, Elia will present the VSP a report, by or before the fifteenth day of Month M, related to the monitoring of the Reactive Power provided by the VSP in Month M-2. This report will indicate, amongst others, all penalties for Month M-2 as calculated by Elia in accordance with Art. II.9.1, showing the method of calculation and all data on which the calculation is based.
- II.10.2 The VSP shall send the pro-forma invoice to Elia, to the contact persons in Annex 10 by or before the 25th (twenty-fifth) day of each Month M. The pro-forma invoice shall indicate in particular:
 - the remuneration for the activation of the Service in Month M-2, calculated in accordance with Art. II.8;
 - where applicable, the amount of the penalties in Month M-2, as calculated by Elia in accordance with Art.II.9.1;
 - o the items in accordance with Art. I.5.1 of the General Conditions.
- II.10.3 Elia shall either approve or reject the pro-forma invoice within 5 working days of receiving it. In accordance with the pro-forma invoice, the invoice may be sent to the Invoicing & Payment department after Elia has approved the pro-forma invoice or after 5 working days without response.
- II.10.4 Disputes from the VSP regarding the report and penalties stipulated in Art. II.9 must be reported within 25 calendar days starting from the day following Elia's submission of the respective report. Should this occur, the Parties shall enter into negotiations with each other with a view to reach an agreement in accordance with Art. I.13 of the General Conditions.
- II.10.5 If no agreement can be reached:
 - the VSP, when drawing up his pro-forma invoice for Month M, shall take account of the penalties calculated by Elia;
 - the Parties shall continue their negotiations with a view to reaching an amiable arrangement and, after concluding their agreement, settle this invoice ex-post;
 - if no amiable arrangement is reached, the dispute settlement procedure set out in Art.
 I.13 of the General Conditions shall apply.
- II.10.6 Annex 9 includes the appropriation structure to be used by the VSP.



Specific Conditions

The Parties agree that this Contract is valid from its date of signature until DD/MM/YYYY

Orawn up in Brussels in two originals, of which each Party concerned acknowledges having received one. The official version has been drawn up in Dutch and French, without one version taking precedence over he other; the English version is solely for information purposes.								
ELIA Transmission Belgium N.V./S.A., represen	ted by:							
[•]	[1]							
•	[1]							
Date:	Date:							
[ServiceProvider], represented by:								
·•	M							
[•]	[•]							
Date:	Date:							
	00/04							

[ContractType] 20222023-01-01

26/61 V1/2020V2/20 23 [ContractReference] [ServiceProvider]

Signature Elia:



PART III - ANNEXES

[ContractType] 20222023-01-01

27/61 V1/2020V2/20 23 [ContractReference] [ServiceProvider]

Signature Elia:



Annex 1 List of controlling and/or non-controlling Technical Units

ANNEX 1. LIST OF CONTROLLING AND/OR NON-CONTROLLING TECHNICAL UNITS

Name: [VSP]

Version: [date submission VSP]
Validity Period: [start] – [end]

In accordance with Art. II.3.2 the VSP must declare the Technical Units on which he will make the Service available.

The Technical Units must be in respect with all the conditions set forth in Art. II.3.4.

This list must be presented by the VSP to Elia and must be agreed between both Parties.

Updates of this list must be exchanged, following the rules set forth in Art.II.3.8, and agreed upon via email to the contracting responsible as per Annex 10.

The fact of being listed in the present Annex does not constitute a right of access for the said Technical Units.



Annex 1 List of controlling and/or non-controlling Technical Units

Technical Unit	Service Measurement Point EAN	Controlling (C) or Non- controlling			introl ba				itrol ba		Sensitivit y Coefficie	Reference Setpoint (MVAr)	point Power	Active Power Threshold	Minimum Active Power Threshold (MW) in	Maximum Active Power Threshold (MW) in
		(NC)	Q _{tec}	Q ₃	Q ₁	Q _{tec}	Q _{tech}	Q_3	Q ₁	Q _{tech}	nt α _{eq}			(MW) in Offtake	Compensator Mode	Compensator Mode

- Q_{tech min} (or Q_{tech}): technical minimum that can be absorbed or produced by the unit and defining the Technical Control Band Q3: Value expressed in % of the Q_{tech min} used in order to split the Technical Control Band into two price bands following conditions described in annex 12 Q1: Value expressed in % of the Q_{tech max} used in order to split the Technical Control Band into two price bands following conditions described in annex 12 Q_{tech max} (or Q_{tech}): technical maximum that can be absorbed or produced by the unit and defining the Technical Control Band
- Reference set point: set point in which, the Controlling Technical Unit is supposed to operate when Elia does not send a Setpoint to the VSP

[ContractType]	0/61	[ContractReference]
2022-05-06	V1/2020 V2/20	[ServiceProvider]
	23	
Signature Elia:		Signature [VSP]:



ANNEX 2. CALCULATION OF REMUNERATION OF THE SERVICE

The calculation of the power that Elia requires from the VSP is the basis for the Service remuneration.

The remuneration for each quarter-hour is dependent on the Q_{req} value, and the price component applicable for the specific quarter hour as defined in Annex 12

$$Remuneration(Qh_n) = Q_{req} (Qh_n) * \frac{1}{4} * Price(Qh_n)$$

Where:

- Q_{req} (Qh_n): the Reactive Power Requested that is remunerated for the quarter-hour n
 as computed in this annex
- <u>Price(Qh_n):</u> the price of Reactive Energy for quarter-hour n as determined per Annex
 12
- Qhn: the considered quarter-hour

2.A CALCULATION OF QREQ

Q_{req} shall be calculated by the following formula:

- For Controlling Technical Units:
 - o During qh where no setpoint is received by the technical unit

$$Q_{req} = -\frac{(GV(t) - V_{startup}) * \alpha_{eq} * 0.45 * P_{tech_max}}{U_{norm_exp}} + Q_{initial} \quad (1)$$

o During qh during which a setpoint is received by the technical unit

$$Q_{req} = Q_{req_manual}$$
 (2)

• For Non-controlling Technical Units:

$$Q_{req} = Q_{req_manual}$$

Where:

- GV(t): the average value of the Grid Voltage measurement at the Service Measurement Point for the specific quarter-hour controlled;
- V_{startup}: as defined below in the present Annex;
- Q_{req_manual}: the last Setpoint value communicated by Elia as described in Annex 8.
- Q_{Initial}: the Reactive Power measured at the quarter-hour following the quarter-hour at which the Controlling Technical Unit started up for the last time (meaning the last moment in time where the Technical Unit's P_{measured} started to exceed its Minimum Active Power Threshold in Injection, in Offtake or in Compensator Mode as agreed in Annex 1) or measured at the quarter-hour following the quarter-hour in which a manual Setpoint is requested.

[ContractType] 2022-05-06 0/61 V1/2020V2/20 23 [ContractReference] [ServiceProvider]

Signature Elia:



- U_{norm_exp}: the standard operational Grid Voltage under which the Technical Unit is foreseen to operate, as agreed in the Technical Unit's Connection Contract or as agreed by Elia and the VSP in case the Technical Unit is not included in a Connection Contract with Elia;
- P_{tech_max}: a data that indicates the installed capacity (in MW) of a Technical Unit in line
 with articles 45 and 48 of the SOGL, as mentioned in the OPA Contract or as agreed
 by Elia and the VSP in case the Technical Unit is not included in a OPA Contract with
 Flia:

Automatic Control Service Type

The Automatic Control Service Type reaction of a certain Technical Unit is determined by the Grid Voltage and by the Technical Unit's capacity to react to it according to its relative Sensitivity Coefficient (α_{eq}). MVAr's requested are considered to be MVAr's that are produced or absorbed when the Grid Voltage deviates from V_{startup} (as defined in the present Annex).

 V_{startup} is the average Grid Voltage value of the quarter hour following the quarter hour during which the unit started up for the last time (meaning the last moment in time where the Technical Unit's P_{measured} started to exceed its Minimum Active Power Threshold in Injection, in Offtake or in Compensator Mode (Pmin in Figure 2) as agreed in Annex 1). V_{startup} is also reinitialized at the quarter-hour following the quarter-hour in which a manual Setpoint is requested using the Grid Voltage measured at this quarter-hour. V_{startup} , together with α_{eq} characterize the Technical Unit's droop curve.

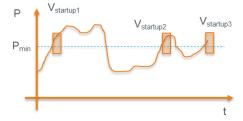


Figure 2: Example of calculation of V_{startup} in function of the evolution of P(t)

To avoid propagations of errors when computing the Reactive Power Requested, $Q_{initial}$ and V_{startup} are also initialized everyday at 00:00 for Technical Units whose Active Power injection or offtake is above the Minimum Active Power Threshold in Injection, in Offtake or in Compensator Mode at this time, using respectively the Reactive Power and the Grid Voltage measured during the first quarter-hour of each day.

Setpoint request - Manual Control Service Type

For the quarter-hour(s) during which Technical Unit is expected to ramp-up or ramp-down its production or absorption of Reactive Power for the Manual Control Service Type (as per requirements in Art. II.5) Q_{req} will correspond to the entire volume requested for this quarter-hour.

Case 1

[ContractType] 2022-05-06 Signature Elia: 1/61 V1/2020V2/20 [ContractReference] [ServiceProvider]

23



For a Setpoint request that arrives at the latest 10 minutes after the beginning of a given quarter-hour (at a $T_{\rm request}$ equal to or smaller than start of the quarter-hour + 10*60=600sec within the quarter-hour), the Q_{req} for the quarter-hour during which the Setpoint is requested (Qh1 in the figure below) corresponds to

$$Q_{req}$$
 $(Qh1) = Q_{req_manual}$

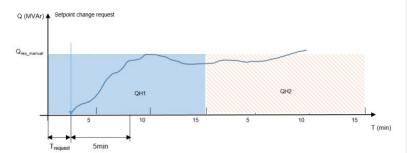


Figure 3: calculation of Q_{req} for a quarter hour during which a Setpoint request occurs before 10 minutes within the quarter-hour

Case 2

For a Setpoint request that arrives later than 10 minutes after the beginning of the quarter-hour (at a Trequest **larger** than start of the quarter-hour + 10*60=600sec within the quarter-hour), the $Q_{req_{re}}$ for the quarter-hour during which the Setpoint is requested (Qh1) **and** the quarter-hour following the quarter-hour during which the Setpoint has been requested (Qh2) corresponds to

$$Q_{req}\ (Qh1) = Q_{req}\ (Qh2) = \ Q_{req_manual}$$

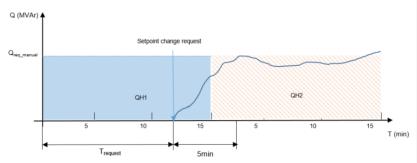


Figure 4: calculation of Q_{req} for 2 quarter hours during which a Setpoint request occurs after 10 minutes within the first quarter-hour

Remuneration principle for a Controlling Technical Unit

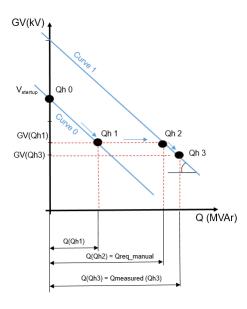
For a Controlling Technical Unit for 4 consecutive quarter-hours, remuneration for each quarter-hour would be as follows:

 [ContractType]
 2/61
 [ContractReference]

 2022-05-06
 V1/2020V2/20
 [ServiceProvider]

 Signature Elia:
 Signature [VSP]:





- Qh 0 : Assuming the Technical Unit started injecting Active Power above its Minimum Active Power Threshold in Injection (as per Annex 1) during the previous quarter-hour, the measured Average Grid Voltage over Qh 0 is assumed to be V_{startup} and the measured Reactive Power is assumed to be 0 MVAr so that Qinitial is set to 0 MVAr.
- Qh 1 : While delivering the Automatic Control Service according to curve 0, the Grid Voltage evolves to GV(Qh1). Q_{req} (Qh1) is calculated according to the α_{eq}, GV and V_{startup} (using equation (1)) and is remunerated according to agreed price (as per Annex 12). Q_{initial} = 0 since no Setpoint request from Elia was received during this quarter-hour.
- Qh 2: During Qh2 the Technical Unit has received a request for Setpoint and has reached this Setpoint during the QH2 according to modalities described in Annex 8.
 Q_{req} (Qh2) is equal to Q_{req_manual} as per equation (2). The Technical Unit restarts the Automatic Control following the curve 1.
- Qh 3: To avoid the propagation of the error following a Setpoint request, Q_{req} (Qh3) is calibrated using the measured Reactive Power and Grid Voltage of this quarter-hour i.e. Q_{initial}= Q_{measured}(Qh3) and V_{startup} = GV(Qh3).

$$Q_{reg}~(Qh3) = -\frac{\left(GV(Qh3) - V_{startup}\right) * \alpha_{eq} * 0,45 * P_{tech_max}}{U_{norm~eve}} + Q_{initial} = Qmeasured(Qh3)$$

For the quarter hour following Qh3, in the case of no new Setpoints sent, the Q_{req} is going to be calculated according to the α_{eq} , GV, new V_{startup} and Q_{initial} (using equation (1)) as defined above and is remunerated according to agreed price (as per Annex 12)

[ContractType] 2022-05-06 3/61 V1/2020V2/20 23 [ContractReference] [ServiceProvider]

Signature Elia:



2.A.1 Example of calculation of the Reactive Power Requested for a Controlling Technical Unit

The table below shows an example of the computation of the Reactive Power Requested (Q_{req}) for a Controlling Technical Unit assuming that:

- The Minimum Active Power Threshold in Injection is 100 MW
- The Sensitivity Coefficient is equal to: $\frac{\alpha_{eq^*0.45*P_{tech.max}}}{U_{norm_exp}} = 27,33$

Date	-P _{measured} (MW)	Grid Voltage GV (kV)	Q _{initial} (MVAr)	V _{startup} (kV)	Reactive Power measured (MVAr)	Setpoint (MVAr)	ΔV = Grid Voltage - Vstartup (kV)	Q _{req} (MVAr) = - ΔV*27,33 + Qinitial
09:30:00	90	/	/	/	/	/	/	/
09:45:00	110	/	/	/	/	/	/	0
10:00:00	150	410,401	0	410,401	0	/	0	0
10:15:00	150	409,652	0	410,401	21	/	-0,749	20,47017
10:30:00	150	409,595	0	410,401	23	/	-0,806	22,02798
10:45:00	150	409,631	0	410,401	22	/	-0,77	21,0441
11:00:00	150	409,623	0	410,401	22	/	-0,778	21,26274
11:15:00	150	409,596	0	410,401	22	/	-0,805	22,00065
11:30:00	150	409,685	0	410,401	20	/	-0,716	19,56828
11:45:00	150	409,627	0	410,401	20	/	-0,774	21,15342
12:00:00	150	410,064	0	410,401	-80	-75	-0,337	-75
12:15:00	150	410,835	-70	410,835	-70	/	0	-70
12:30:00	150	410,688	-70	410,835	-66	/	-0,147	-65,98249
12:45:00	70	/	/	/	/	/	/	/



- At 09:45, The Technical Unit's P_{measured} is above its Minimum Active Power Threshold in Injection and the Reactive Power Requested is 0 MVAr
- At 10:00, a calibration is made using the measured Grid Voltage and measured Reactive Power.
 The initial Reactive Power (Q_{initial}) is equal to the measured Reactive Power for this quarter-hour (i.e. 0 MVAr in this example) and the initial Grid Voltage (V_{startup}) is equal to the measured Grid Voltage for this quarter-hour (i.e. 410.401 kV in this example) at the Service Measurement Point. By application of formula (1), the Reactive Power Requested for this quarter-hour is equal to the measured Reactive Power.
- From 10:15 to 11:45 included, the Reactive Power Requested is computed according to the formula

 (1) described in this annex and using the Q_{initial}, V_{startup} and Sensitivity Coefficient as defined above.
- At 12:00, a Setpoint of 75 MVAr (absorption) is requested by Elia. The Reactive Power Requested for this quarter-hour is then -75 MVAr.
- At 12:15, a calibration is made using the measured Grid Voltage and measured Reactive Power.
 Q_{initial} is equal to the measured Reactive Power for this quarter-hour and V_{startup} is equal to the measured Grid Voltage for this quarter-hour. By application of formula (1), the Reactive Power Requested for this quarter-hour is equal to the measured Reactive Power.
- At 12:30, the Reactive Power Requested is again computed based on formula (1) using the calibrated values of $Q_{\rm initial}$ and $V_{\rm startup}$
- At 12:45, the Technical Unit is going to stop and injects less Active Power than its Minimum Active Power Threshold in Injection. The Service is then not delivered anymore.
- 2.A.2 Example of calculation of the Reactive Power Requested for a Non-controlling Technical Unit

The table below shows an example of the computation of the Reactive Power Requested (Q_{req}) for a Non-Controlling Technical Unit. The Reactive Power Requested is equal to the last Setpoint value communicated by Elia as described in Annex 8.

Date	-P _{measured} (MW)	Setpoint (MVAr)	Q _{req} (MVAr) = Sepoint
10:15:00	150	0	0
10:30:00	150	20	20
10:45:00	150	20	20
11:00:00	150	20	20
11:15:00	150	40	40
11:30:00	150	40	40

[ContractType]

5/61 V1/2020V2/20 23 [ContractReference] [ServiceProvider]

Signature Elia:



2.B DETERMINATION OF THE $Price(Qh_n)$

Depending on the Q_{req} as computed in this annex, the price used for the remuneration is determined based on the price structure as per Annex 12.

For a Controlling Technical Unit In Injection Mode:

- If 0 < $Q_{\rm req}~$ < Q1: price 1 is used for the remuneration
- If $Q1 \le Q_{req} \le Q_{tech_max}$: price 1 is used for the remuneration of the Reactive Power volume till Q1 and price 2 is used for the remuneration of the Reactive Power volume from Q1 to Q_{req}
- • If Q3 < Q $_{\rm req}~<$ 0: price 3 is used for the remuneration
- If $Q_{tech,min} \leq Q_{req} \leq Q_3$: price 3 is used for the remuneration of the Reactive Power volume till Q3 and price 4 is used for the remuneration of the Reactive Power volume from Q3 to Qreq

For a Controlling Technical Unit in Compensator Mode:

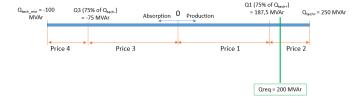
- • If 0 < $\rm Q_{req}~<$ Q1: price 5 is used for the remuneration
- If $Q1 \le Q_{req} \le Q_{tech,max}$: price 5 is used for the remuneration of the Reactive Power volume till Q1 and price 6 is used for the remuneration of the Reactive Power volume from Q1 to Q_{req}
- If Q3 < Q $_{\rm req}~<0$: price 7 is used for the remuneration
- If $Q_{tech_min} \leq Q_{req} \leq Q3$: price 7 is used for the remuneration of the Reactive Power volume till Q3 and price 8 is used for the remuneration of the Reactive Power volume from Q3 to Q_{req}

For a Non-Controlling Technical Unit:

- If 0 < $Q_{req}\ \, < Q_{tech_max}$: : price 9 is used for the remuneration
- If $Q_{tech_min} \le Q_{req} < 0$: price 10 is used for the remuneration

Example for a Controlling Technical Unit in Injection Mode

Assuming the Technical Control Band and price band are defined in the following figure and the $\,Q_{\rm req}\,\,$ is equal to 200 MVAr:



The remuneration is:

[ContractType] 2022-05-06 Signature Elia:

6/61 V1/2020V2/20 23 [ContractReference] [ServiceProvider]



Annex 2 Calculation of remuneration of the Service

$$Remuneration(Qh_n) = 187.5*\frac{1}{4}*\ Price\ 1\ +\ (200-187.5)*\frac{1}{4}*\ Price\ 2$$



Annex 3 Delivery control of the Automatic Control Service Type

ANNEX 3. DELIVERY CONTROL OF THE AUTOMATIC CONTROL SERVICE TYPE

Elia expects that the VSP's Reactive Power production or absorption, at the Service Measurement Point as defined in Annex 13, remains within the calculated tolerance band around the value of Q_{req} as defined in the formula below. If this is not the case, Elia will apply penalties as per Art. II.9

$$Q_{req} = -\frac{\alpha_{eq} * \left(GV\left(t\right) - V_{startup}\right) * 0.45 * P_{tech,max}}{U_{norm_expl}} + Q_{initial}$$

Elia tolerates a deviation in the delivery of the Service for each quarter-hour. This tolerance is calculated as follows:

$$Tolerance = 7.5\% * Q_{tech.max}$$

With a:

- minimum value of 1 MVAr
- maximum value of 25 MVAr

This error margin is considered equally on the upper or lower margins of the additional Reactive Power value that should have been supplied by the Technical Unit. Two values are defined around Q_{rea} :

- $\bullet \quad \text{Limit inf.} = Q_{req} Tolerance$
- Limit sup = Q_{req} + Tolerance

The delivery control consists in checking if the Reactive Power supplied at the Service Measurement Point is within the tolerance band defined by Limit inf. and Limit sup.

Example of activation control for a certain Technical Unit

Considering a unit with the following characteristics:

- $\circ \quad \text{ it is connected to the 150kV network ($U_{norm\ expl}$);} \\$
- it can supply a volume of Reactive Power in the band [Q_{tech min} = -48; Q_{tech max} = 96,77] MVAr;
- it has a maximum technical power (Pmax_lech_Ptech_max) of 150 MW and minimum Active Power (Pmin) of 100 MW;
- $\circ~$ it has a Sensitivity Coefficient α_{eq} of 18
- o the standard operational Grid Voltage under which the Technical Unit is foreseen to operate (U_{norm_expl}) is 150 kV
- \circ the average Grid Voltage value of the quarter hour during which the unit started up for the last timel $V_{startup}$ = 158.8 kV

[ContractType] 2022-05-06 8/61 V1/2020V2/20 23 [ContractReference] [ServiceProvider]

Signature Elia:



Annex 3 Delivery control of the Automatic Control Service Type

For this example, the 15-minute measurements of the Grid Voltage (GV(t)) and metering data of the Reactive Power (Q_{meas}) for 3 september 2019 are checked from 13:45 to 18:30.

Q_{req} is then calculated using the formula above.

The margin of tolerance defined in the present Annex corresponds to 0.075 * 96,77 = 7.25MVAr and it is distributed around Q_{req} defining:

- Limit inf. = $Q_{req} 7.25$ MVAr
- Limit sup = Q_{req} + 7.25 MVAr

Date	Hour	P _{measured}	P _{min}	GV = Umeas	Q _{meas}	Q _{req}	Limit inf.	Limit sup.	Succeeded?
03/09/2019	13:45	[MW] 150	[MW] 100	[kV]	[MVAr] 14,36	[MVAr]	- 3.88		N
						3,37		10,62	
03/09/2019	14:00	150	100	158,1	12,56	5,42	-1,83	12,67	Υ
03/09/2019	14:15	150	100	158,3	10,63	3,87	-3,38	11,12	Y
03/09/2019	14:30	150	100	158,3	11,2	4,35	-2,9	11,6	Υ
03/09/2019	14:45	150	100	158,5	13,06	2,43	-4,82	9,68	N
03/09/2019	15:00	150	100	158,3	14,99	3,76	-3,49	11,01	N
03/09/2019	15:15	150	100	158,3	15,53	4,01	-3,24	11,26	N
03/09/2019	15:30	150	100	158,5	14,26	2,76	-4,49	10,01	N
03/09/2019	15:45	150	100	158,5	8,73	2,26	-4,99	9,51	Υ
03/09/2019	16:00	150	100	158,7	7,83	0,95	-6,3	8,2	Υ
03/09/2019	16:15	150	100	158,2	8,76	5,05	-2,2	12,3	Υ
03/09/2019	16:30	150	100	158,1	9,03	5,72	-1,53	12,97	Υ
03/09/2019	16:45	150	100	158,1	14,21	5,53	-1,72	12,78	N
03/09/2019	17:00	150	100	158,3	15,26	4,48	-2,77	11,73	N
03/09/2019	17:15	150	100	158,1	11,69	5,43	-1,82	12,68	Υ
03/09/2019	17:30	150	100	158	11,3	6,73	-0,52	13,98	Υ
03/09/2019	17:45	150	100	157,8	13,39	8,38	1,13	15,63	Υ
03/09/2019	18:00	150	100	157,7	16	9,17	1,92	16,42	Υ
03/09/2019	18:15	150	100	157,6	16,8	9,94	2,69	17,19	Υ
03/09/2019	18:30	150	100	156,8	24,9	16,72	9,47	23,97	N

For the sake of clarity, the values illustrated in the table above are represented :
- in blue for the measured/metered values

- in green for the computed values in black for the fixed values

Elia deems that the Service has not been supplied for any quarter-hour during which the metered Reactive Power Qmeas is not within calculated lower and upper limits (Limit inf and Limit sup). These quarter-hours are considered as failed.

In this example, this is the case for 8 out of 20 quarter hours, i.e. 40% of the time.

[ContractType] 2022-05-06 Signature Elia:

9/61 V1/2020V2/20 23

[ContractReference] [ServiceProvider]



Annex 3 Delivery control of the Automatic Control Service Type

This sample is representative of one of the 6 samples that are considered per Technical Unit per month. Based on the six samples of one month, Elia applies a remuneration reduction as described in Annex 6.

In order to avoid a double penalization related to the tariff for the offtake or injection of additional reactive energy and the delivery control of the Automatic Control Service Type, quarter-hours for which a Reactive Power volume has already been penalized through the tariff for the offtake or injection of additional reactive energy will not be considered in the delivery control of the Service.



Annex 4 Delivery control of the Manual Control Service Type

ANNEX 4. DELIVERY CONTROL OF THE MANUAL CONTROL SERVICE TYPE

Following the request of a Setpoint, Elia expects that the VSP adapts his Reactive Power production or absorption to reach the value of Q_{req} within the requested timeframe to respond to Elia's request as defined in Art. II.5.4.

$$Q_{req} = Q_{req_manual}$$

With Q_{req_manual} being the last Setpoint value communicated by Elia as described in Annex 8.

Elia tolerates a deviation in the delivery of the Service for each requested Setpoint. This tolerance is calculated as follows:

$$Tolerance = 7.5\% * Q_{tech,max}$$

With a:

- minimum value of 1 MVAr
- maximum value of 25 MVAr

This error margin is considered equally on the upper or lower margins of the additional Reactive Power value that should have been supplied by the Technical Unit. Two values are defined around Q_{rea} :

- Limit inf. = $Q_{req} Tolerance$
- Limit sup = $Q_{req} + Tolerance$

The delivery control of the Manual Control Service Type consists in checking whether the Reactive Power supplied at the Service Measurement Point is within the tolerance band defined by Limit inf. and Limit sup. for at least two successive 30" Reactive Power measurements within the requested timeframe as defined in art. II.5.4.

Example of verification for a certain Technical Unit:

Elia sends an activation request at 8 a.m. (production of Reactive Power) to Technical Unit X with the Setpoint "150 MVAr" (the procedures for the communication of a Setpoint are described in Annex 8). In this case $Q_{req} = 150 MVAr$

To verify whether the Reactive Power Requested was supplied (Q_{req}) , Elia uses the remote 30" Reactive Power measurements available for the 5 minutes following the activation request, i.e.:

Time	Q _{meas} (MVAr)
8:00:00	81.76
8:00:30	75.84
8:01:00	77.42
8:01:30	82.55
8:02:00	61.22
8:02:30	59.25
8:03:00	78.21
8:03:30	141.41
8:04:00	152.86
8:04:30	146.15
8:05:00	145.36

[ContractType] 2022-05-06 11/61 V1/2020V2/20 23 [ContractReference] [ServiceProvider]

Signature Elia:

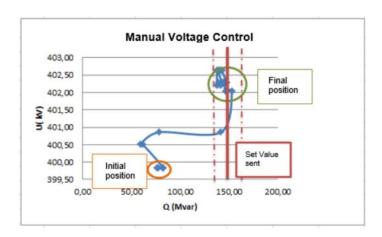


Annex 4 Delivery control of the Manual Control Service Type

Elia checks whether the volume of the $Q_{\rm req}$ (150 MVAr) and measured at the Service Measurement Point is within the limits of the tolerance calculated in the present Annex, for at least two successive measurements. Considering a Technical Unit with $Q_{tech,max}$ = 200 MVAr, the Tolerance equals to 15 MVAr.

That is the case in this example as of the measurement at 8:03:30 (i.e. 3 minutes and 30 seconds after 8 a.m.). The VSP has responded correctly to Elia's activation request (see also graphic example hereunder). Indeed the Reactive Power measured is within the tolerance for a least two successive measurements (8:03:30 and 8:04:00).

In order to avoid a double penalization related to the tariff for the offtake or injection of additional reactive energy and the delivery control of the Manual Control Service Type, quarter-hours for which a Reactive Power volume has already been penalized through the tariff for the offtake or injection of additional reactive energy will not be considered in the delivery control of the Service.





(alphaEQ)

ANNEX 5. EXAMPLE OF CALCULATION OF RELATIVE SENSITIVITY COEFFICIENT OF TECHNICAL UNITS (ALPHA_{EQ)}

The reaction of a certain Technical Unit to voltage changes at its Service Measurement Point corresponds to the following equation (which is also a characteristic of the Technical Unit's droop curve):

$$\alpha_{eq} = -\frac{\frac{\Delta Q}{0.45 x P_{nom}}}{\frac{\Delta GV}{U_{norm\ exvl}}}$$

.

- \Delta GV: the difference between the Grid Voltage before and after the network voltage variation:
- U_{norm expl}: The standard operational Grid Voltage under which the Technical Unit is foreseen to operate, as agreed in the Technical Unit's Connection Contract.
- Qhn: the considered quarter-hour

Elia has 15-minute metering data and measurements of the Reactive Power and measurements of the voltage at the Service Measurement Pöint of the Technical Unit. The quarter-hourly metering, following a request for Setpoint from Elia, are not considered in a valid sample.

A time interval is chosen for which the measurement of the Grid Voltage and of the net Active and Reactive Power of the Technical Unit concerned is available, but not necessarily on the site of the Technical Unit. The choice of time interval must meet the following criteria:

- There are no radical variations in the frequency of the system and the net Active Power
 of the Technical Unit during the time interval, and the Setpoint is not changed.
- No radical variations of the Grid Voltage and the net production or absorption of Reactive Power of the Technical Unit occur during the first 20 seconds and last 20 seconds of the interval.
- There is no major variation in Grid Voltage and thus in the net production or absorption of Reactive Power of the Technical Unit during the rest of the interval.

[ContractType] 2022-05-06 13/61 V1/2020V2/20 23 [ContractReference] [ServiceProvider]

Signature Elia:



(alphaEQ)

Calculation of ΔQ and ΔGV

 ΔGV is calculated by the following formula:

$$\Delta GV = GV_2 - GV_1$$

Where:

- \circ GV₁: average Grid Voltage during the first 20 seconds of the interval
- o GV2: average Grid Voltage during the last 20 seconds of the interval

 ΔQ is calculated by the following formula:

$$\Delta Q = Q_2 - Q_1$$

Where:

- Q₁: average Reactive Power production or absorption of the Technical Unit during the first 20 seconds of the interval
- Q₂: average Reactive Power production or absorption of the Technical Unit during the last 20 seconds of the interval

[ContractType] 2022-05-06 14/61 V1/2020V2/20 23 [ContractReference] [ServiceProvider]

Signature Elia:



Annex 6 Penalty for non-delivery of the Automatic Control Service Type

ANNEX 6. PENALTY FOR NON-DELIVERY OF THE AUTOMATIC CONTROL **SERVICE TYPE**

Elia shall deem the Automatic Control Service Type to have not been supplied for a given 15minute interval when the variation in Reactive Power measured for a certain Service Measurement Point does not fall within the margin of error defined in Annex 3.

If the conditions for the supply of the Automatic Control Service Type are not satisfied, Elia will calculate reductions to be applied to each monthly remuneration based on the following rule:

<u># QHs not compliant with the supply conditions in the m</u>onthly samples # QHs analysed in the monthly samples

- Where $\%Q_{\text{failed}}$ is between 0 and 30% included, Elia shall not apply the remuneration reduction.
- Where %Q $_{\text{failed}}$ is above 30% and below or equal to 80%, a 25% reduction shall be applied to the remuneration for the Service for this Technical Unit as set in Art.II.8.3, for the entire month as of which the sample was constituted.
- Where the %Q_{failed} is above 80% and below or equal to 100%, Elia shall deem that the Service has not been supplied and shall therefore not remunerate the VSP for the Technical Unit concerned, for the entire month as of which the sample was

[ContractType] 2022-05-06

15/61 V1/2020V2/20 23 [ContractReference] [ServiceProvider]

Signature Elia:



Annex 7 Penalty for non-delivery of the Manual Control Service Type

ANNEX 7. PENALTY FOR NON-DELIVERY OF THE MANUAL CONTROL SERVICE TYPE

When the VSP fails to activate the Service (as established from the delivery control procedure described in Annex 4), Elia will apply a reduction of the monthly remuneration.

The penalty shall be proportional to the missing volume (Qmanual_missing) i.e. the Reactive Power volume that has not been provided during the activation of Manual Control Service Type according to the following formula:

Remuneration reduction

- = $Q_{manual_missing} * price$ of the last MVAr $\frac{requested}{requested} * 1.5$
- * Average Setpoint duration

Where:

- the Average Setpoint duration is set to 10 hours
- The price of the last MVAr of the Setpoint requested by Eliasupplied is based on the price structure as defined in Annex 12

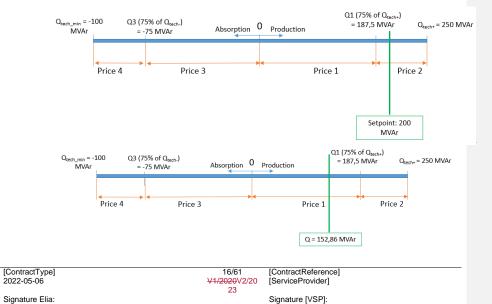
Example:

For instance, if the Setpoint requested by Elia for the example used in Annex 4 had been 200 MVAr, Elia would have noted in its measurements that the maximum value attained by the Technical Unit is 152,86 MVAr.

A penalty for the volume not supplied would then be imposed on the delta, i.e.

$$Q_{manual_missing} = 200 - 152,86 = 47,14 \text{ MVAr}$$

Assuming that the Technical Control Band and the corresponding price band of the Technical Unit are represented on the figure below, the price of the last MVAr requestedsupplied will correspond to the Price 21.





Annex 7 Penalty for non-delivery of the Manual Control Service Type

The remuneration reduction will be:

Remuneration reduction = $47.14 * Price \frac{21}{2} * 1,5 * 10$

If the VSP fails to confirm reception of the activation <code>message</code>, <code>Qmanual_missing</code> is considered to be equal to the entire value of the Setpoint request (i.e. in the above example, $Q_{manual_missing}$ =200MVAr).



Annex 8 Communication of a Setpoint by Elia for Manual Control Service

ANNEX 8. COMMUNICATION OF A SETPOINT BY ELIA FOR MANUAL CONTROL **SERVICE**

When receiving a Setpoint request from Elia pursuant to Art. II.5.4 and II.5.5, the VSP of a Technical Unit needs to follow a procedure to correctly perform the Manual Control Service. The procedure is described in this annex for both Controlling and Non-Controlling Technical Units.

8.A **CONTROLLING TECHNICAL UNIT**

When receiving a Setpoint, the VSP of a Controlling Technical Unit needs to follow three steps:

Receiving the Setpoint

When Elia identifies a need of Reactive Power to be produced or absorbed by a Technical Unit, Elia sends a Setpoint to the VSP of this Technical Unit that corresponds to the new value of the Reactive Power that has to be produced or absorbed by the Technical Unit (Q_{req_manual}) at the Service Measurement Point. The VSP needs to be able to receive and integrate this Setpoint according to the modalities defined in Art II.5.4 and II.5.5.

2) Reaching the Setpoint

> Within the timeframe indicated in Art. II.5.4II.5.4 after the Setpoint request, the VSP of the Technical Unit has to stop its Automatic Control, reach the requested Setpoint and maintain the Reactive Power in the tolerance band in accordance with modalities described in Annex

Restarting the Automatic Control 3)

> When the Setpoint request is supposed to be correctly executed in accordance with modalities described in Annex 4, the Automatic Control has to be restarted.

An example of the communication of a Setpoint by Elia to a VSP is shown on the figure hereunder. This example describes the three steps of the communication of a Setpoint for a Controlling Technical Unit

[ContractType] 2022-05-06



Annex 8 Communication of a Setpoint by Elia for Manual Control Service

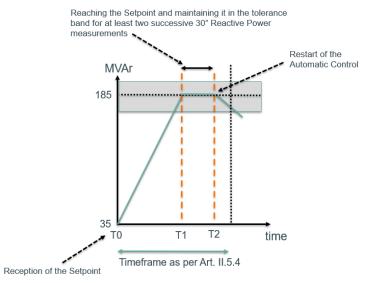


Figure 5: Example of a Setpoint request by Elia for a Controlling Technical Unit

Reception of the Setpoint

At T0, Elia identifies a need for additional Reactive Power to be produced by the Controlling Technical Unit and sends the new Setpoint "185 MVAr" to the VSP as per Article II.5.4.

Reaching the Setpoint

Within the timeframe indicated in Art. II.5.4II.5.4 after the Setpoint request, the VSP needs to stop its Automatic Control, reach the requested Setpoint (185 MVAr) and maintain the Reactive Power in the tolerance band (grey band on Figure 5) in accordance with modalities described in Annex 4. Figure 5 shows that the requested Setpoint is reached at T1 and the Reactive Power is then correctly maintained in the tolerance band until T2.

Restart of the Automatic Control

At T2, the Setpoint request is correctly executed and the Automatic Control has to be restarted from that point.

8.B NON-CONTROLLING TECHNICAL UNIT

When receiving a Setpoint, the VSP of a Non-controlling Technical Unit needs to follow three steps:

1) Receiving the Setpoint

When Elia identifies a need of Reactive Power to be produced or absorbed by a Technical Unit, Elia sends a Setpoint to the VSP of this Technical Unit that corresponds to the new value of the Reactive Power that has to be produced or absorbed by the Technical Unit ($Q_{\text{req_manual}}$) at the Service Measurement Point. The VSP needs to able to receive and integrate this Setpoint according to the modalities defined in Art II.5.4 and II.5.5.

 [ContractType]
 19/61 [ContractReference]

 2022-05-06
 V1/2020V2/20 [ServiceProvider]

 Signature Elia:
 Signature [VSP]:



Annex 8 Communication of a Setpoint by Elia for Manual Control Service

Reaching the Setpoint

Within the timeframe indicated in Art. II.5.4 after the Setpoint request, the VSP of the Technical Unit has to reach the requested Setpoint and maintain the Reactive Power in the tolerance band in accordance with modalities described in Annex 4.

3) Maintaining the Setpoint

The Setpoint has to be maintained in the tolerance band by the VSP until a new Setpoint is requested by Elia or the Active Power of the Technical Unit becomes lower than its Minimum Active Power Threshold in Injection, in Offtake or in Compensator Mode.

An example of the communication of a Setpoint by Elia to a VSP is shown on the figure hereunder. This example describes the three steps of the communication of a Setpoint for a Non-controlling Technical Unit.

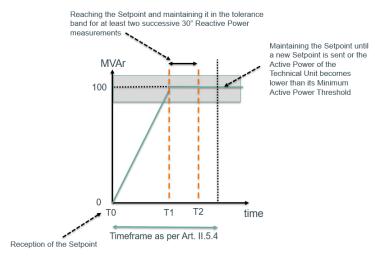


Figure 6: Example of a Setpoint request by Elia for a Non Controlling Technical Unit

Reception of the Setpoint

At T0, Elia identifies a need for additional Reactive Power to be produced by the Non-controlling Technical Unit and sends the Setpoint "100 MVAr" to the VSP as per Article II.5.4.

Reaching the Setpoint

Within the timeframe indicated in Art. II.5.4 after the Setpoint request, the VSP needs to reach the requested Setpoint (100 MVAr) and maintain the Reactive Power in the tolerance band (grey band on Figure 6) in accordance with modalities described in Annex 4. Figure 6 shows that the requested Setpoint is reached at T1 and the Reactive Power is then correctly maintained in the tolerance band until T2.

Maintaining the Setpoint

From T2, the Setpoint has to be maintained in the tolerance band by the VSP until a new Setpoint is requested by Elia or the Active Power of the Technical Unit becomes lower than its Minimum Active Power Threshold in Injection, in Offtake or in Compensator Mode.

 [ContractType]
 20/61 [ContractReference]

 2022-05-06
 V1/2020V2/20 [ServiceProvider]

 Signature Elia:
 Signature [VSP]:



Annex 9 Appropriation structure

ANNEX 9. APPROPRIATION STRUCTURE

Ancillary service	Remuneration	Booking reference
Voltage regulation	Automatic Control Service Type delivery control	910339
	Manual Control Service Type delivery control	910360
	MVAr Prod-normal mode (0-Q1 band)	910329
	MVAr Prod-normal mode (Q1-Qtech_max band)	910330
	MVAr Abs-normal mode (0-Q3 band)	910331
	MVAr Abs-normal mode (Q3-Qtech_min band)	910332
	MVAr Prod-compensator mode (0-Q1 band)	910333
	MVAr Prod-compensator mode (Q1-Qtech_max band)	910334
	MVAr Abs-compensator mode (0-Q3 band)	910335
	MVAr Abs-compensator mode (Q3-Qtech_min band)	910336
	MVAr Prod- non-regulating unit (all band)	910337
	MVAr Abs- non-regulating unit (all band)	910338
	Voltage regulation start-up	905503

Formatted: French (Belgium)



Annex 10 Contact persons

ANNEX 10. CONTACT PERSONS

Contract monitoring

Invoicing and payments

Settlement

Invoicing and payments

Real-time operations

National dispatching (Operations)

Chaussée de Vilvoorde 126

B-1000 Brussels

Tel.: +32 (0)2 382 2383 Fax: +32 (0)2 382 2139 Email: dispatching@elia.be

Northern regional dispatching office (Noord) Southern regional dispatching office (Zuid)



Annex 11 Elia Grid User Declaration

Signature Elia:

ANNEX 11. ELIA GRID USER DECLARATION

Elia Transmission Belgium NV

To the attention of : Keizerslaan 20 1000 Brussels

Name Address The Elia Grid User declares that: He designates [VSP] as VSP for the delivery period of [DD/MM/2022] to 31/12 to VSP located at [ADDRESS]. He is aware of the content of the concerned contract to be concluded by Elia and He will not take other commitments with respect to, nor be in charge of the mentioned contract between Elia and VSP regarding the delivery of the Voltage Reactive Power Control Service (hereinafter "the Service"), without prejudice to is stated in the last paragraphs of this Declaration. The Elia Grid User recognizes and agrees that the contract between Elia and VSP fedlivery of the Service is without prejudice to its rights and obligations regarding any contract signed between Elia and the Elia Grid User or a third party related to the Tecunits, such as (but not limited to) a connection contract, access contract, OPA contract contract or contract for restoration or balancing services. The Technical Units covered by this agreement are the following: Technical Unit EAN			
The Elia Grid User declares that: He designates [VSP] as VSP for the delivery period of [DD/MM/2022] to 31/12 to VSP located at [ADDRESS]. He is aware of the content of the concerned contract to be concluded by Elia and He will not take other commitments with respect to, nor be in charge of the mentioned contract between Elia and VSP regarding the delivery of the Voltage Reactive Power Control Service (hereinafter "the Service"), without prejudice to its stated in the last paragraphs of this Declaration. The Elia Grid User recognizes and agrees that the contract between Elia and VSP fedelivery of the Service is without prejudice to its rights and obligations regarding any contract signed between Elia and the Elia Grid User or a third party related to the Tec Units, such as (but not limited to) a connection contract, access contract, OPA contract contract or contract for restoration or balancing services. The Technical Units covered by this agreement are the following:	Address		
 He designates [VSP] as VSP for the delivery period of [DD/MM/2022] to 31/12 to VSP located at [ADDRESS]. He is aware of the content of the concerned contract to be concluded by Elia and He will not take other commitments with respect to, nor be in charge of the mentioned contract between Elia and VSP regarding the delivery of the Voltag Reactive Power Control Service (hereinafter "the Service"), without prejudice to is stated in the last paragraphs of this Declaration. The Elia Grid User recognizes and agrees that the contract between Elia and VSP fidelivery of the Service is without prejudice to its rights and obligations regarding any contract signed between Elia and the Elia Grid User or a third party related to the Tec Units, such as (but not limited to) a connection contract, access contract, OPA contract contract or contract for restoration or balancing services. The Technical Units covered by this agreement are the following: 			
to VSP located at [ADDRESS]. He is aware of the content of the concerned contract to be concluded by Elia and He will not take other commitments with respect to, nor be in charge of the mentioned contract between Elia and VSP regarding the delivery of the Voltage Reactive Power Control Service (hereinafter "the Service"), without prejudice to its stated in the last paragraphs of this Declaration. The Elia Grid User recognizes and agrees that the contract between Elia and VSP to delivery of the Service is without prejudice to its rights and obligations regarding any contract signed between Elia and the Elia Grid User or a third party related to the Tec Units, such as (but not limited to) a connection contract, access contract, OPA contract contract or contract for restoration or balancing services. The Technical Units covered by this agreement are the following:	The Elia Grid User de	clares that:	
OHe will not take other commitments with respect to, nor be in charge of the mentioned contract between Elia and VSP regarding the delivery of the Voltage Reactive Power Control Service (hereinafter "the Service"), without prejudice to is stated in the last paragraphs of this Declaration. The Elia Grid User recognizes and agrees that the contract between Elia and VSP fedelivery of the Service is without prejudice to its rights and obligations regarding any contract signed between Elia and the Elia Grid User or a third party related to the Tec Units, such as (but not limited to) a connection contract, access contract, OPA contract contract or contract for restoration or balancing services. The Technical Units covered by this agreement are the following:			ry period of [DD/MM/2022] to 31/12/
mentioned contract between Elia and VSP regarding the delivery of the Voltage Reactive Power Control Service (hereinafter "the Service"), without prejudice to its stated in the last paragraphs of this Declaration. The Elia Grid User recognizes and agrees that the contract between Elia and VSP of delivery of the Service is without prejudice to its rights and obligations regarding any contract signed between Elia and the Elia Grid User or a third party related to the Tec Units, such as (but not limited to) a connection contract, access contract, OPA contract contract for restoration or balancing services. The Technical Units covered by this agreement are the following:	o He is aware o	f the content of the concerned	contract to be concluded by Elia and
delivery of the Service is without prejudice to its rights and obligations regarding any contract signed between Elia and the Elia Grid User or a third party related to the Tec Units, such as (but not limited to) a connection contract, access contract, OPA contract contract or contract for restoration or balancing services. The Technical Units covered by this agreement are the following:	mentioned control Reactive Pow	ontract between Elia and VSP ver Control Service (hereinafte	regarding the delivery of the Voltage r "the Service"), without prejudice to
	delivery of the Service contract signed betwee Units, such as (but no	e is without prejudice to its ri een Elia and the Elia Grid Use ot limited to) a connection con	ghts and obligations regarding any er or a third party related to the Tech stract, access contract, OPA contract
Technical Unit EAN	The Technical Units of	covered by this agreement are	the following:
	Technical Unit	EAI	N



Annex 11 Elia Grid User Declaration

- A disagreement between the Elia Grid User and the VSP regarding the production of energy and the delivery of the service voltage and Reactive Power control.
- A disagreement between the Elia Grid User and the VSP related to penalties, as provided in the contract for the Service.
- A disagreement between the Elia Grid User and the VSP in regards to tarification of Reactive Power related to provision of the Service.

The VSP declares that he will inform the Elia Grid User and the Access Contract Holder in case of any modification regarding the delivery of the Service. The present agreement between the Elia Grid User and the VSP is terminated in case the Elia Grid User notifies the VSP and Elia either of the designation by him of a new third party as VSP for the above mentioned Technical Unit(s) for the remaining term of the delivering period and upon signature by this new third party of a contract regarding the delivery of the Service with Elia, or of his willingness to act as the VSP himself for the above mentioned Technical Unit(s) for the remaining term of the delivering period. In the latter case the Elia Grid User recognizes and agrees to take over the rights and obligations of the contract regarding the delivery of the Service from the VSP.

If the present agreement between the Elia Grid User and the VSP is terminated for any other reason, including following a termination by the VSP of the contract with Elia in accordance to Art. I.10.1, or if a certain Technical Unit is deleted from the above list, and if the Elia Grid User is obliged to provide the Service, the Elia Grid User recognizes and agrees to take over the rights and obligations of the contract regarding the delivery of the Service from the VSP for the concernced Technical Unit(s) until he would appoint a new third party as VSP.

The Elia Grid User, represented by:
Name:
Function:
Date:
The VSP, represented by:
Name:
Function:
Date:



Annex 12 Remuneration for Activation

ANNEX 12. REMUNERATION FOR ACTIVATION

12.A PRICE STRUCTURE

The price (expressed in €/MVArh) for the Service is set according to:

- The Technical Control Band within which the Technical Unit is producing or absorbing MVArs at the specific moment of the activation;
- The ability of the Technical Unit to operate in Injection Mode and/or in Compensator Mode;
- o Whether the Technical Unit is Controlling or Non-controlling;

The Parties have identified the following options:

- a) Technical Units that can supply Reactive Power in Injection Mode when they:
 - ei. inject Active Energy beyond the Minimum Active Power Threshold in Injection during a certain 15-minute period (% Pmax_lechPtech_max x 15 minutes; specified for each Technical Unit in Annex 1);-); and/or
- eii. perform offtakes of Active Energy beyond the Minimum Active Power Threshold in Offtake for reasons other than the supply of Reactive Power (e.g. a hydraulic Technical Unit in pump mode for storage reasons)

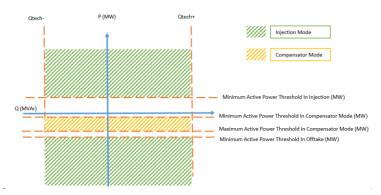


Figure 7: Technical Units in Injection Mode and Compensator Mode

b) Technical Units that can supply Reactive Power in Compensator Mode and respond to a request from Elia to activate Reactive Power by offtaking a small quantity of Active Energy between the Minimum Active Power Threshold in Compensator Mode and the Maximum Active Power Threshold in Compensator Mode (specified for each Technical Unit capable of supplying this service in Annex 1); Formatted: Numbered + Level: 1 + Numbering Style: i, ii, iii, ... + Start at: 1 + Alignment: Right + Aligned at: 2,63 cm + Indent at: 3,27 cm



Annex 12 Remuneration for Activation

The following figures illustrate the possible options (with related thresholds and operation modes) for different types of Technical Units.

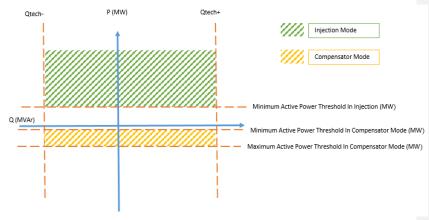


Figure 7: Technical Unit able to provide the Service in Injection Mode while injecting Active Energy (option a(i)) only and able to provide the Service in Compensator Mode (option b)

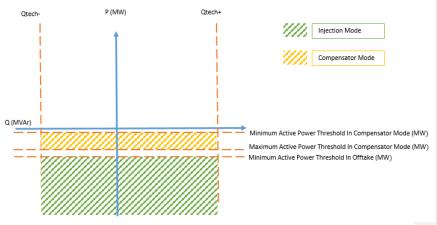


Figure 8: Technical Unit able to provide the Service in Injection Mode while offtaking Active Energy (option a (ii)) only and able to provide the Service in Compensator Mode (option b)



Formatted: Norm2.0

Annex 12 Remuneration for Activation

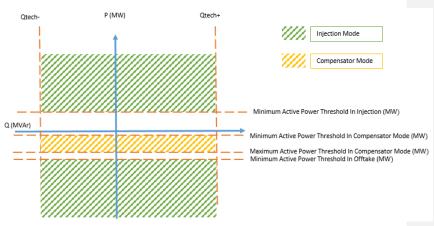


Figure 9: Technical Unit able to provide the Service in Injection Mode while injecting or offtaking Active Energy (option a (i) and a(ii)) and able to provide the Service in Compensator Mode (option b)

b)

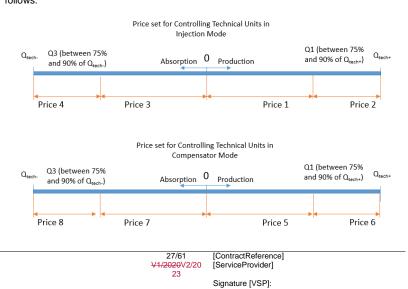
[ContractType] 2022-05-06

Signature Elia:

The VSP has the right to set different sets of prices according to the aforementioned criteria.

In particular:

For Controlling Technical Units, the VSP may set up to 2 prices for production or absorption. Technical Units that can provide the Service within Technical Control Bands equal to or larger than 20 MVAr (whether in production or absorption) may split their Technical Control Band (in the side of production and/or absorption) in 2 price bands. The value of the Reactive Power defining the limit between the two price bands (referred as "Q1" and "Q3" in the following figure) can be chosen by the VSP between 75 % and 90% of Q_{tech max} in production and between 75 % and 90% of Q_{tech min} in absorption upon technical justification of the chosen limit. The VSP may propose different prices for Injection Mode and Compensator Mode as follows:





Annex 12 Remuneration for Activation

Where:

Q1 and Q3 are set for each Technical Unit in Annex 1;

For Controlling Technical Units that have Technical Control Bands lower than 20MVAr on the production and/or absorption side, VSP's may propose 1 price per side:

- Price 1 (P1) for the production side of Controlling Technical Units in Injection Mode;
- Price 3 (P3) for the absorption side of Controlling Technical Units in Injection Mode;
- Price 5 (P5) for the production side of Controlling Technical Units in Compensator Mode;
- Price 7 (P7) for the absorption side of Controlling Technical Units in
- For Non-Controlling Technical Units, the VSP may set one price for production (P9) and one 2) for absorption (P10) of Reactive Power.



Annex 12 Remuneration for Activation

12.B **APPLICABLE PRICES**

12.B.1 Controlling Technical Units

Technical Units	Pr	ice in Injection	Mode (€/MVArh)		Price in Compensator Mode (€/MVArh)			
	Produ	uction	Abso	rption	Produ	uction	Abso	rption
	P1	P2	P3	P4	P5	P6	P7	P8

Non controlling Technical Units 12.B.2

Technical Units	Price (€/MVArh)				
	Production	Absorption			
	P9	P10			

[ContractType] 2022-05-06

0/61 V1/2020V2/20 23

[ContractReference] [ServiceProvider]

Signature Elia:



Annex 13 Pregualification Procedure

ANNEX 13. PREQUALIFICATION PROCEDURE

The Prequalification Procedure is performed before delivery of the Service and aims at measuring and determining the main characteristics and parameters used for the Service delivery and settlement.

In particular, the Prequalification Procedure will consist of the following steps:

a) Determination of available Technical Control Band

The VSP and Elia shall determine together based on technical documentation the Technical Control Band that the Technical Unit may put at Elia's disposal for the Service. This estimation is to be confirmed afterwards by the Prequalification Test.

 Determination of local grid influence, Service Measurement Point and characteristics of the Service:

The VSP and Elia shall determine together the reference Service Measurement Point that will be used for the remuneration, Service steering and delivery control (among others for calculation of $Q_{\text{req}},\,Q_{\text{failed}}$ and $Q_{\text{manual_missing}}$ as per Annex 2, Annex 6 and Annex 7 respectively). The VSP and Elia shall also determine together how local grid topology affects delivery of Reactive Power to the Service Measurement Point. They will assess together influence of cables, production units, loads and/or other grid elements such as batteries that may have such an influence. If, for any reason due to the local grid, the effect of both Automatic and Manual Control Service Types at the Service Measurement Point is not identifiable or effective, the Technical Unit may not provide the Service to Elia.

Automatic Control Service Type

As defined in II.3.3 a) and Annex 5, a Sensitivity Coefficient is determined by Elia in the contract following discussions between Elia and the VSP. This Sensitivity Coefficient defines the relation between the Grid Voltage and the Reactive Power produced or absorbed at the Service Measurement Point which is by default the Access Point or the Interconnection Point.

If, for any reason due to the local grid, this coefficient cannot be determined at the Access Point, Elia and the VSP will put everything in place to be able to find an alternative solution for the provision of de Service. Based on the discussions with the VSP, Elia may:

- either request to move the Service Measurement Point at a point located downstream the Access point⁵ in order to be able to determine this coefficient at a Service Measurement Point located between the Access Point and the connection point of the Technical Unit to the internal grid of the Elia Grid User. This option is subject to the agreement of the VSP (for example if appropriate measurement devices of the voltage and the Reactive Power and a metering device of the Reactive Power exist at this point and measurement values can be communicated to Elia in real-time). Under these conditions, this point can then be defined as the Service Measurement Point as per Art II.3.4.
- Or to allow only the delivery of the Manual Control Service Type by the concerned Technical Unit at the Service Measurement Point

Manual Control Service Type

⁵ This option is not applicable for a Technical Unit providing the Service at an Interconnection Point i.e. located in a Public Distribution grid



Annex 13 Prequalification Procedure

The Manual Service Type requires that the Reactive Power produced or absorbed at the output of the Technical Unit has a visible impact on the Reactive power measured at the Service Measurement Point.

For any Technical Unit delivering the Service this relation must remain stable in time. Should this relation change in any way, the VSP commits to immediately notifying any change to Elia.

c) <u>Determination of delivery control modalities</u>

According to results of analyses in all previous steps, Elia and the VSP shall determine together the modalities regarding the location of the Service Measurement Point according to dispositions of Art.II.3.4, Annex 6 and Annex 7, in relation to the Service Measurement Point and local grid influence.

As a result of this analysis Elia and the VSP(s) shall decide also on whether provision of the Service by more than one VSP shall be made possible downstream of an Access Point, and whether it is possible to consider cumulated measures of several Technical Units (as per Art. II.3.4 b)).

d) Prequalification Test

In order to validate all above modalities, the VSP and Elia must agree to execute a Prequalification Test.

During this test, the VSP shall perform an activation of the Automatic and/or Manual Control Service Type (depending on which of the Service Types he is providing).

In particular for the Automatic Control Service Type, he must, for the whole duration of the test, regulate his production or absorption of Reactive Power according to Grid Voltage according to requirements in Art. II.4. Moreover, during this same period, Elia will send one Setpoint as per Annex 8 to which the VSP must react accordingly.

The test is considered succesfull if:

- the Technical Unit delivering the Automatic Control Service Type has correctly delivered the Service for all quarter-hours during a 10 hour period (as per rules in Annex 3), and has correctly reacted to the Setpoint request (as per rules in Annex 4);
- the Technical Unit delivering the Manual Control Service Type has correctly reacted to the Setpoint request (as per rules in Annex 4);

The test may be executed at a moment in time selected by the VSP and validated by Elia. The test is performed at the expenses of the VSP.